



- Turn your bid into a contract.
- ConstructionContractWriter.com



Craftsman Book Company 6058 Corte del Cedro / Carlsbad, CA 92011

Acknowledgements

The author wishes to thank the following individuals and companies for providing general assistance, information, and various illustrations used in the preparation of this book.

American Plywood Association (APA) 7011 South 19th Street, P.O. Box 11700, Tacoma, WA 98411-0700

ASC Pacific, Inc. 2110 Enterprise Boulevard, W. Sacramento, CA 95691-3493

Asphalt Roofing Manufacturers Association (ARMA) 6000 Executive Boulevard, Suite 201, Rockville, MD 20852

Tim Atcheson, Atcheson Building Systems 3306 61st Street, Lubbock, TX 79413

James Edward Atcheson, 1906-1986

Tami Danielle Atcheson, Lubbock, TX

Mike Atcheson, AIA, Lubbock, TX

Cedar Shake & Shingle Bureau 515 116th Avenue N.E., Suite 275, Bellevue, WA 98004

The Celotex Corporation 4010 Boy Scout Boulevard, Tampa, FL 33607-5750

Allan B. Jones, Crowder Brothers Hardware 1671 Venice ByPass, South Venice, FL 342

Follansbee Steel General Offices, Follansbee, WV 26037

GAF Building Materials Corporation 1361 Alps Road, Wayne, NJ 07470-368

Gladding McBean P.O. Box 97, 601 7th Street, Lincoln, CA 95648

Haag Engineering Co. P.O. Box 814245, Dallas, TX 75381-4245

Inland Buildings 175 N. Patrick Boulevard, P.O. Box 385, Brookfield, WI

Koppers Industries, Inc. 436 Seventh Avenue, Pittsburgh, PA 15219-1800

Randy Hooks, Lydick-Hooks Roofing P.O. Box 2605, Lubbock, TX 79408

Manville Sales Corporation, Roofing Systems Division P.Q. Box 5108, Denver, CO 80217

Mayes Brothers Division of Great Neck Saw Manufacturers, Inc. 165 East Second Street, Mineola, NY 11501

MM Systems Corporation 4520 Elmdale Drive, Tucker, GA 30085-0326

Monier Roof Tile P.O. Box 19792, Irvine, CA 92713

Owens-Corning Owens-Corning Fiberglass Tower, Toledo, OH 43659

Petersen Aluminum Corporation 955 Estes Avenue, Elk Grove Village, IL 60007

Rubatex Corporation Adams Street, Bedford, VA 24523

Shakertown Cedar Siding, Shakertown Corporation 1200 Kerron Street/Box 400, Winlock, WA 98596

David Carlson, Southwest Florida Roofing 15491 S. Aron Circle, Port Charlotte, FL 33981

Stanley Tools Division of The Stanley Works New Britain, CT 06050

U.S. Department of Housing and Urban Development (HUD) 451 Seventh Street SW, Washington, DC 20410

Vermont Structural Slate Co. Box 98, 3 Prospect Street, Fair Haven, VT 05743

Zappone Manufacturing N. 2928 Pittsburg, Spokane, WA 99207

To my grandchildren Sophie & Cole Painter

And to my Lord and Savior, Jesus Christ, who gave me eyes to see, hands to type and a mind to think.

Looking for other construction reference manuals?

Craftsman has the books to fill your needs. Call toll-free 1-800-829-8123 or write to Craftsman Book Company, 6058 Corte del Cedro, Carlsbad, CA 92011 for a FREE CATALOG of over 100 books, including how-to manuals, annual cost books, estimating, and contract-writing software. Visit our Web site: http://www.craftsman-book.com

Library of Congress Cataloging-in-Publication Data

Atcheson, Daniel Benn. Roofing construction & estimating / by Daniel Atcheson. p. cm. Includes index ISBN 1-57218-007-2

1. Roofs--Design and construction. 2. Roofs--Estimates.

TH2401.A83 1995

695--dc20

95-13394

CIP

©1995 Craftsman Book Company Twelfth printing 2015

Contents

	Measuring and Calculating Roofs Level Roofs	10 12 17		Estimating Ribbon-Course Quantities	127
	Net Versus Gross Roof Area	18 21	5	Mineral-Surfaced Roll Roofing Installing Mineral-Surfaced Roll Roofing Valley Flashing	134 144 146
<u>)</u>	Roof Sheathing, Decking and Loading	23			
	Check the Framing	24 29 32 32	6	Wood Shingles and Shakes Installing Wood Shingles and Shakes	174 174 176 185 185
3	Underlayment on Sloping Roofs	35		Roof Junctures	
	Saturated Felt Underlayment	36 36 37		Estimating Wood Shingle Roofing Costs	196
	Drip Edge	43 49 57 61	7	Tile Roofing Underlayment Under Tile Roof Coverings Installing Roof Tiles The Starter Course Fastening Roofing Tiles Flashing at Vertical Walls Replacing Broken Tiles Estimating Tile Quantities	200 202 204 217 224 225
1	Asphalt Shingles	73		Estimating Total Tile Roofing Costs	229
•	UL Ratings for Shingles	75 76	8	Slate Roofing	231
	Flashing at Chimneys and Other Vertical Structures Fasteners Number of Shingles Required per Square Number of Shingle Courses Estimating Asphalt Strip Shingle Quantities Ridge and Hip Units	96 106 108 109 113	-	Slate Size, Color and Texture	231 234 234 244 245 249

9	Metal Roofing and Siding	255	Composite Roofing Systems	343
	Modern Metal Panel Systems	256	Flashings for Elastomeric Roofs	
	Installing Metal Roofing Panels	257	Estimating Elastomeric Roofing	345
	Job-Fabricated Seams	263		
	Estimating Metal Roofing and Siding	269		
	Steel Roofing and Siding Quantities		12 Insulation Vanor Detardare	
	Ribbed Metal Panel Quantities		12 Insulation, Vapor Retarders and Waterproofing	347
	Miscellaneous Metal Roofing Quantities	275		
			The Benefits of Insulation	
			Reducing Heat Loss	
1N	Built-Up Roofing	291	Insulation Values	
10			Vapor Barriers	
	Roof Slopes		Weatherproofing Existing Homes	364
	Substrate Design		Caulking and Sealants	
	Base Sheets (Vapor Retarders)			
	Roofing Membranes		Wall Flashing	371
	Hot Bitumens			377
	Cold-applied Bitumens			
	Surface Aggregate			
	Smooth-surface Roofing			
	Cap Sheets		13 Roofing Repair and Maintenance	381
	Aluminum Roof Coatings		Finding the Source of Leaks	381
	Phasing		Repairing Leaks	384
	Cant Strips	311	Roof Maintenance	386
	Temporary Roofs		Assessing Hail Damage	
	Roof Traffic Pads		Roofing Demolition	
	Water-retaining Roofs	315	Re-Roofing	
	Flashing on Flat Roofs	315	Estimating Re-Roofing Quantities	
	Roof Expansion Joints	319	Attic Ventilation	
	Estimating BUR Systems	323	Gutters and Downspouts	407
	Testing BUR Systems	. 327		
	Built-up Roofing Warranties	327		
	Built-up Roofing Repairs and Re-roofing	. 329	14 Estimating (and Maximizing)	
				411
			Labor Unit Prices	
11	Elastomeric Roofing	333	Estimating with Published Prices	
	The Advantages of Elastomeric Systems	334	Roofing Labor Tips	
	Liquid-applied Elastomers			
	Single-Ply Roofing Systems		Appendix A Roof-Slope Factors	428
	EPDM Elastomeric Systems			
	CPE Elastomeric Roofing		Appendix B Valley Length Factors	429
	CSPE Elastomeric Roofing		Appendix C Equations Used in This Book	ΛOΓ
	Hypalon Roofing	. 343	Appendix o Equations osed ill This Dook	431
	PVC Flastomeric Roofing	343	Index	136

1 Measuring and Calculating Roofs

If you're like some roofing contractors, you estimate roofing quantities by calculating the area of a roof, then adding 10 percent for waste. That might be OK in a fat building market, but in a tight market you'll need a sharper pencil to compete successfully for the good jobs, and then make money on them. In this book, I'm going to show you how to make a quick and accurate takeoff for any kind of roof.

You'll also learn the latest and most acceptable roofing methods in an industry where installation practices are closely related to warranties. That's because material warranties may be invalid if you don't follow the manufacturer's recommendations for installation. Look here for general guidelines, but always follow the manufacturer's instructions to the letter.

New products come on the market every day to solve the complex roof covering requirements presented by modern building technology. Your job is to know as much as you can about those products. You also have to know how to install them so the job passes inspection and presents no future repair and maintenance problems. Callbacks are hard on your profit margin — and they don't do your reputation any good either. Know as much as you can about your roofing business, and you'll avoid them.

This book is more than an estimating book for roofing contractors. It develops a *system*, beginning with Chapter I, for all types of roofing materials and installation methods. We'll cover the entire roofing trade, including how to manage your crews and keep them safe. So let's get started.

Before you can bid any job, you have to figure your costs. And before you can figure the costs, you have to know the size of the job. So you have to do two things: First, measure the roof and calculate the total area. Then find the lengths of the eaves, gables (or rakes), ridges, hips and valleys.

When you construct a roof on a new building, you can get these measurements from the plans. On repair or replacement jobs, you'll probably have to take your pencil, clipboard and tape measure, haul out your ladder, climb onto the roof, and start measuring.

To avoid mistakes, or a second trip to the job site, develop a system for taking measurements. Use a 100-foot flexible tape which has a $\frac{1}{2}$ -inch grout hook at the "stupid" end of the tape. Flexible tapes are made of metal, or fiberglass-reinforced nylon fabric. Find a tape that's marked with highlights at 5-inch intervals to match the exposure of most composition shingles.

There is no cardinal rule for the sequence you use to measure a roof, as long as you don't miss anything. Here's a system that works for me:

Start by measuring the length of the eaves. On a gable roof, you only have to measure in one direction. On a hip roof, you'll have to measure the eaves in two directions.

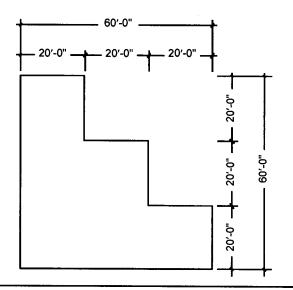
Next, measure the width of the roof. On a gable roof, hook the tape over one of the eaves, and run it over the ridge to the opposite eave. On a hip roof, measure the width the same way. To measure the length, hook the tape to the eaves at the ridge rafter (look ahead to Figure 1-16 on page 13 for an illustration of the parts of a roof), run the tape the length of the ridge and down the opposite ridge rafter. Measure the ridge at the same time.

Now, measure the hips and valleys by hooking the tape to a building corner and running the tape to the ridge. You use these measurements to calculate material requirements such as valley flashing and hip-covering material.

When you measure, some dimensions need to be more accurate than others. For instance, you could miss the length of ridge, hip or valley by a foot or more, and the error wouldn't affect your total bid price too much. But don't make a mistake in the length and width, because that error could be substantial. For example, assume you measure a roof at 100 feet by 200 feet, while the actual measurements are 100'6" by 200'6". The difference between the two measurements is 150 square feet, or $1\frac{1}{2}$ squares of material.

Always make a sketch of the roof layout, including dimensions, roof slopes, location of penetrations and any unusual circumstances such as rotten deck areas, ventilation problems, or overhanging tree branches or other obstructions.

Once you have the measurements, you'll use them to calculate areas, slopes, angles, and allowance factors. Let's begin with an easy example.



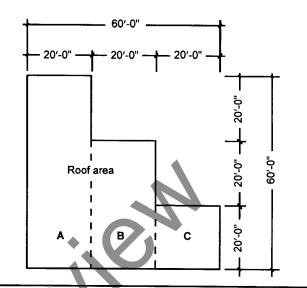


Figure 1-1 Roof plan of level roof

Figure 1.2 The positive method

Level Roofs

The dimensions on the plans give you the actual measurements for a level roof. To get the area of a rectangular roof, multiply its length by its width.

Area of a level rectangular roof $= L \times W$

Equation 1-1

where L is the length and W is the width.

Of course, not every roof you work on will be a single rectangle. You may need to figure the area of a roof like the one in Figure 1-1. There are two ways to calculate this area:

- 1) The positive method
- 2) The negative method

In the *positive* method, you divide the roof into rectangular areas, then add the parts to get the total area. See Figure 1-2.

With the *negative* method, you extend the roof lines to form a single rectangle. Calculate the area of this rectangle, and subtract the areas of the rectangular spaces which lie outside the actual roof. Figure 1-3 illustrates this.

▼ Example 1-1: The Positive Method

Divide the roof into rectangles as shown in Figure 1-2. Calculate the area of each rectangle, then add them together:

Area A = 20 feet by 60 feet, or 1,200 square feet

Area B = 20 feet by 40 feet, or 800 square feet

Area C = 20 feet by 20 feet, or 400 square feet

Then, the total area = 1,200 SF + 800 SF + 400 SF, or 2,400 SF

▼ Example 1.2: The Negative Method

Extend the roof lines to form one rectangle, as in Figure 1-3. Calculate the total area of that rectangle, then subtract the areas of any rectangles which aren't in the actual roof:

Extended rectangle = $60' \times 60' = 3,600 \text{ SF}$

Area A = 40 feet by 20 feet, or 800 square feet Area B = 20 feet by 20 feet, or 400 square feet

Total area outside the roof layout is 800 SF + 400 SF, or 1,200 SF. Subtract that from the extended area to get the total area:

$$3,600 \text{ SF} - 1,200 \text{ SF} = 2,400 \text{ SF}$$

You get the same answer both ways. So you might as well use the easiest method — the one that requires the fewest calculations. For example, in Figure 1-4 you'd have to calculate three areas, then add them together. But in Figure 1-5 you only have to calculate two areas, and then subtract one from the other.

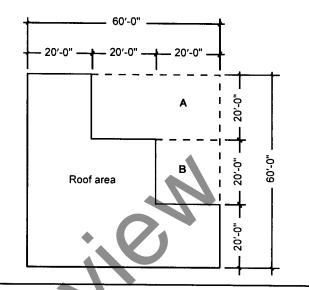


Figure 1-3 The negative method

Perimeter of a Level Roof

The *perimeter* (also called the perimetry or periphery) of a level roof is the total distance around the roof, measured from outside of roof to outside of roof. For example, in Figure 1-6, the perimeter is:

$$L + W + L + W + R + R$$
, or $2L + 2W + 2R$, or $2(L+W+R)$

Equation 1-2

where L is the roof length, W is the width, and R is the depth of the recess.

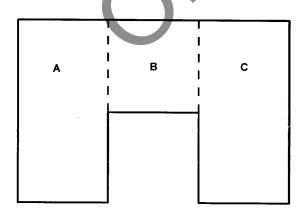


Figure 1-4 The positive method requiring three area calculations

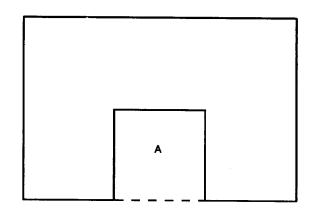


Figure 1-5 The negative method requiring two area calculations

If a building doesn't have any recesses, the equation is simply:

Perimeter = 2(L+W)

Equation 1-3

or 2 times the total of length plus width.

▼ Example 1-3: Find the perimeter of the level roof shown in Figure 1-7.

The perimeter of the roof
$$= 2 \times (40' + 45' + 12')$$

= 194 linear feet

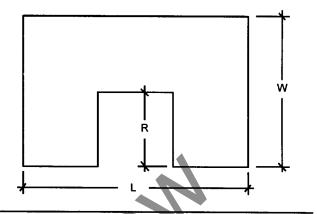


Figure 1-6 Roof perimeter

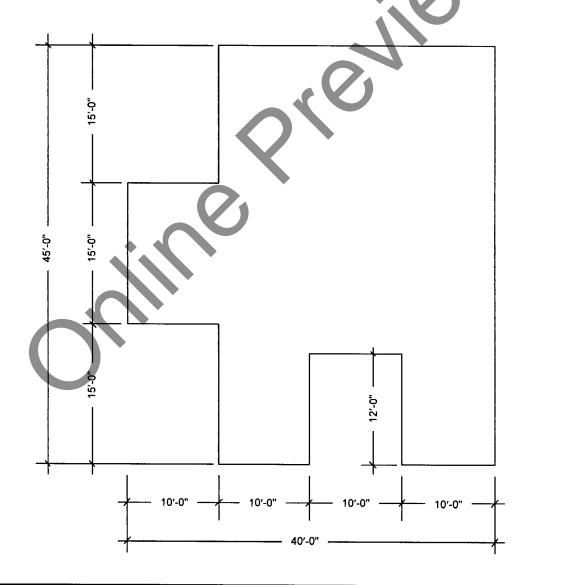


Figure 1-7 Roof perimeter example

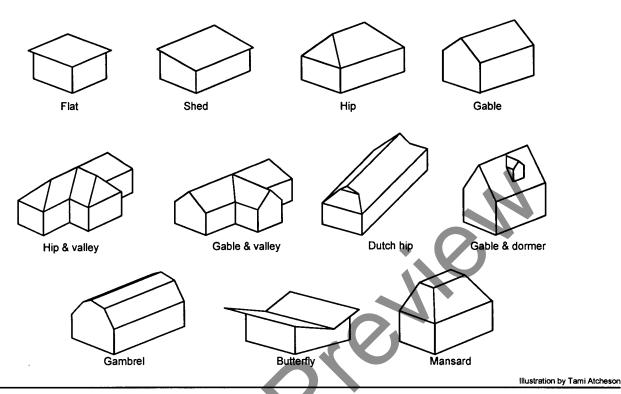


Figure 1-8 Roof types

Sloped Roofs

Figure 1-8 shows a few of the almost limitless types of sloped roofs. You define the *slope* of a roof in terms of rise (in inches) per 12 inches of run. For example, a "6 in 12 roof" is a roof that rises 6 inches for every 12 inches of horizontal run. That's illustrated in Figure 1-9.

You can determine the slope of any roof with the equation:

Slope =
$$\frac{\text{Total Rise}}{\text{Total Run}} = \frac{\text{Rise (in inches)}}{12 \text{ (inches per foot of run)}}$$

▼ Example 1-4: Use the above equation to find the slope of the roof in Figure 1-10.

Slope =
$$\frac{5 \text{ feet 5 inches (total rise)}}{13 \text{ feet (total run)}} = \frac{? \text{ inches}}{12}$$

Step 1: Convert feet and inches into feet and hundredths of a foot. To do that you divide 5 inches by 12 (inches). Notice that throughout the book, we usually round calculations to two decimal places.

$$5 \div 12 = 0.4166 = 0.42'$$
 (rounded off)

Equation 1-4

Now the equation reads:

Slope =
$$\frac{5.42' \text{ (total rise)}}{13' \text{ (total run)}} = \frac{? \text{ inches}}{12}$$

Step 2: To solve for "? inches," multiply both sides of the equation by 12:

Slope =
$$\frac{5.42}{13}$$
 x 12 = 0.417 x 12 = 5.004

You'll round that answer down to 5, so the slope of the roof is 5 in 12.

You can change the original formula to find total rise if you already know the slope and the total run:

$$Slope = \frac{Total\ Rise}{Total\ Run}$$

Total Rise = Slope x Total Run
=
$$\frac{5}{12}$$
 x 13
= 5.42' or 5'5"

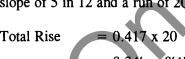
You can also find the total run if you know the slope and the total rise:

Total Run = Total Rise
$$\div$$
 Slope = $5.42 \div 0.417 = 13$ (Remember, the 0.417 is 5 divided by 12.)

▼ Example 1-5: Calculate the total rise for a roof with a slope of 5 in 12 and a run of 20 feet.

Total Rise =
$$0.417 \times 20$$

= $8.34'$ or $8'4'$



10' run 12 6 [

Figure 1-9 Roof rise and run

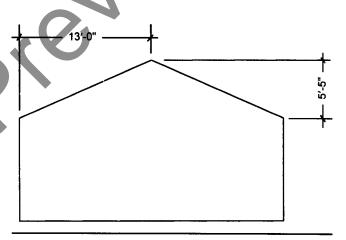


Figure 1-10 Roof slope example

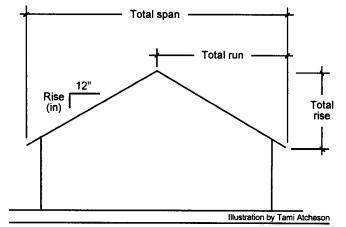


Figure 1-11 Roof rise, run and span

Roof Pitch

The total span of a roof is the horizontal distance, from one eave to the other, as shown in Figure 1-11. You can use that information in a formula to find roof slope, if you know the roof pitch, by:

$$Pitch = \frac{Total \ Rise}{Total \ Span}$$
 Equation 1-5

Slope $= 2 \times Pitch$

Equation 1-6

Occasionally a roof is described in terms of pitch, although that term means more to the framer than to a roofing estimator. But sometimes the pitch is the only information you have. Here's how to convert roof pitch to roof slope:

▼ Example 1-6: Convert a ½ pitch into terms of roof slope.

Slope =
$$2 \times \frac{1}{3}$$

= $\frac{2}{3}$

From Example 1-4, Step 2, you have:

Slope =
$$\frac{2}{3}$$
 x 12 = 8

Therefore, the roof slope is 8 in 12.

Roof Slope in Degrees of an Angle

Sometimes roof slope is described in terms of degrees of an angle. When it is, you can use Figure 1-12 to convert roof slope to degrees, and vice versa.

How to Measure Roof Slope


You can determine the slope of a roof with an adjustable device called a *Squangle*. You simply place the Squangle® against an exposed rafter tail or a block placed over the fascia board, adjust the square so that it lines up with the slope of the roof and read the scale. Figure 1-13 shows a Squangle®.

You can also use a *sliding T-bevel* to size the angle between the fascia and roof deck. That's shown in Figure 1-14. Then transfer the angle to a board or sheet of paper and measure it with a Squangle® or protractor.

You can also place a bubble level and ruler over a straight board on the roof slope as shown in Figure 1-15. Since roof slopes are expressed in terms of rise per 12 inches of run, mark the level at 12 inches from one end. To determine slope, center the bubble in the level, place a ruler vertically so that its scale is lined up at your mark 12 inches from the up-slope end of the level, then read the distance to the bottom of the level. If, for instance, you read 4 inches on the ruler, the roof rises (or falls) 4 inches for each foot of run. Therefore, the roof slope is 4 in 12.

Roof slope (rise & run)	Roof slope (degrees)
1 in 12	4.76
2 in 12	9.46
3 in 12	14.04
4 in 12	18.43
5 in 12	22.62
6 in 12	26.57
7 in 12	30.26
8 in 12	33.69
9 in 12	36.87
10 in 12	39.81
11 in 12	42.51
12 in 12	45.00
13 in 12	47.29
14 in 12	49.40
15 in 12	51.34
16 in 12	53.13
17 in 12	54.78
18 in 12	56.31
19 in 12	57.72
20 in 12	59.04
21 in 12	60.26
22 in 12	61.39
23 in 12	62.45
24 in 12	63.43

Figure 1-12 Converting roof slope to degrees



Courtesy of Mayes Brothers Division of Great Neck Saw Manufacturers Inc.

Figure 1-13 Squangle®

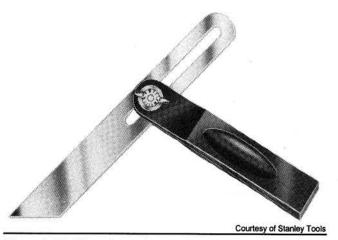




Figure 1-14 T-bevel

Figure 1-15 Determining roof slope

Rafters

Rafters are the inclined members of the roof frame. Figure 1-16 illustrates these rafter types:

- A rafter that extends perpendicularly from the top of an outside wall to the ridge board is called a *common rafter*.
- A common rafter that runs parallel to the ridge board is called a *ridge* rafter.

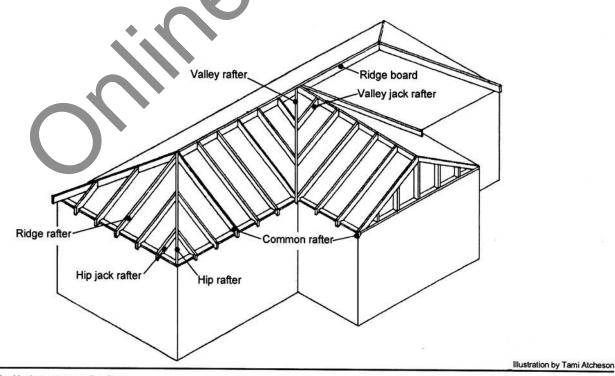


Figure 1-16 Various types of rafters

- A rafter that extends diagonally from an outside corner of a building to the ridge board is called a *hip rafter*.
- A rafter that extends diagonally from an inside corner of a building to the ridge board is called a valley rafter.
- A rafter that extends from an outside wall to a hip rafter is called a *hip jack rafter*.
- A rafter that extends from the ridge board to a valley rafter is called a *valley jack rafter*.

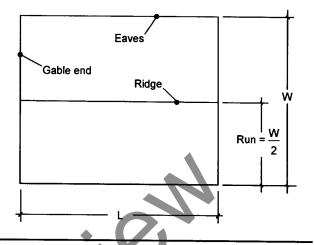


Figure 1-17 Plan view of gable roof

Rafter Length

Figure 1-17 is a plan view of a gable roof. The length (L on Figure 1-17) of the eaves edge (the roof dimension perpendicular to the run of the rafters) is horizontal. Therefore, you can read that dimension directly from the plans. But you can't see the exact size of the width (W in the figure) because the roof slopes. The plan length of a common rafter is called the run of the rafter. Figure 1-18 illustrates this for three kinds of rafters.

Sometimes you can scale the lengths of common rafters from an elevation or cross section drawing. But it's safer and more convenient to convert the plan dimensions. Figure 1-19 is a table which gives you the appropriate conversion factors. Column 2 of the table gives factors for common rafters, and columns 3 and 4 are for hip or valley rafters.

The values in column 2 are called *roof-slope factors*. The values in columns 3 and 4 are called *hip/valley-slope factors*. The conversion factors in Figure 1-19 assume that all hips and valleys are framed at an angle of 45 degrees with respect to the eaves line.

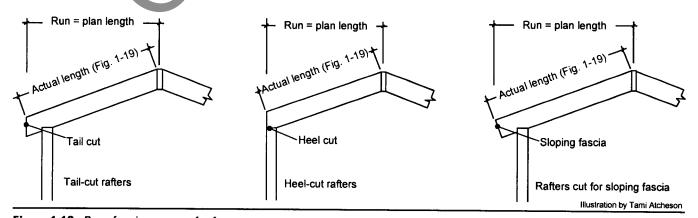


Figure 1-18 Run of various types of rafters

(1)	(2)	(3)	(4)
Roof slope	Common or jack rafters (factor x run = actual length)	Hips or valleys (factor x run = actual length)	Hips or valleys (factor x plan length – actual length)
1 in 12	1.004	1.417	1.002
2 in 12	1.014	1.424	1.007
3 in 12	1.031	1.436	1.015
4 in 12	1.054	1.453	1.027
5 in 12	1.083	1.474	1.042
6 in 12	1.118	1.500	1.061
7 in 12	1.158	1.530	1.082
8 in 12	1.202	1.564	1.106
9 in 12	1.250	1.601	1.132
10 in 12	1.302	1.642	1.161
11 in 12	1.357	1.685	1.191
12 in 12	1.414	1.732	1.225
13 in 12	1.474	1.782	1.260
14 in 12	1.537	1.833	1.296
15 in 12	1.601	1.888	1.335
16 in 12	1.667	1.944	1.375
17 in 12	1.734	2.002	1.416
18 in 12	1.803	2.062	1.458
19 in 12	1.873	2.123	1.501
20 in 12	1.944	2.186	1.546
21 in 12	2.016	2.250	1.591
22 in 12	2.088	2.315	1.637
23 in 12	2.162	2.382	1.684
24 in 12	2.236	2.450	1.732

Figure 1-19 Roof-slope factors for determining rafter lengths

Use roof-slope factors from column 2 of Figure 1-19 to determine the actual length of a common rafter or jack rafter.

You'll refer to this table again in later chapters. There's another copy, Appendix A, in the back of the book.

▼ Example 1-7: Look at the diagram in Figure 1-20. Assume a roof slope of 10 in 12, then find the actual length for the typical common rafters.

Actual Length (common rafter) = 10' x 1.302 (from column 2, Figure 1-19) = 13.02 linear feet

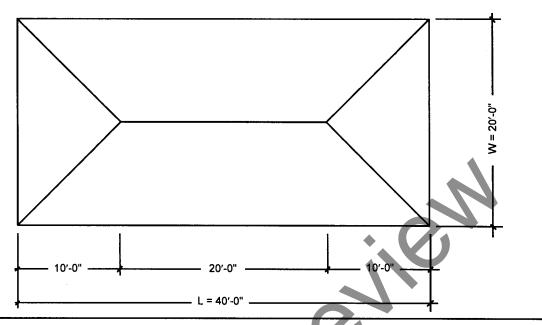


Figure 1-20 Hip roof example

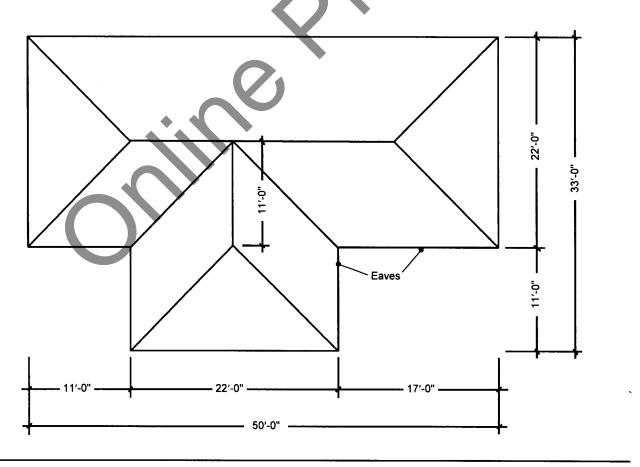


Figure 1-21 Hip-and-valley roof example

Perimeter of a Sloped Roof

The eaves of a hip roof (Figure 1-20) or a hip-and-valley roof (Figure 1-21) run horizontally all the way around the building, so you can determine the perimeter from the dimensions on the roof plan. The formula is the same as that for a level roof:

$$P = 2(L + W + R)$$

Equation 1.7

where L is the roof length, W is the roof width, and R is the depth of the recess.

If the building has no recess, the formula for the perimeter is simply:

$$P = 2(L + W)$$

Equation 1-8

▼ Example 1-8: Find the perimeter of the hip roof in Figure 1-20.

$$P = 2(40' + 20') = 120$$
 linear feet

To find the perimeter of a gable roof like the one in Figure 1-17, the formula is:

$$Perimeter = 2(Length + Actual Width)$$

Equation 1-9

Actual Width = $2(Run \times Roof-Slope Factor)$

Equation 1-10

$$= 2(\frac{W}{2} \times \text{Roof-Slope Factor})$$

= $W \tilde{x}$ Roof-Slope Factor (from column 2 of Figure 1-19)

Thus, the perimeter of a gable roof is:

Perimeter =
$$2[L + (W \times Roof-Slope Factor)]$$

Equation 1-11

▼ Example 1-9: Find the perimeter of the gable roof in Figure 1-22 if the roof slope is 8 in 12.

$$P = 2(31' + [26' \times 1.202])$$

= 2(31' + 31.25')

 $= 2 \times 62.25'$

= 124.5 linear feet (For estimating purposes, round this to 125 feet.)

Net Versus Gross Roof Area

The *net* area of a roof is the area of roof sheathing that will be covered with roofing material. But you have to provide materials for an area much larger than the net roof area. You have to allow for such things as:

Additional felt underlayment at the ridge, hips, and valleys

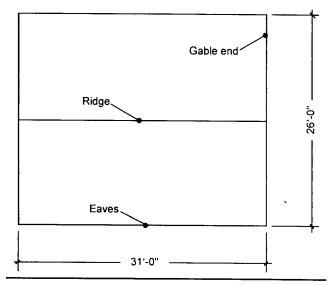


Figure 1-22 Gable roof example

- A starter course
- Hip and ridge units
- Cutting allowances at rakes, hips, and valleys (for shingles)

This larger roof area is called the *gross* area of the roof. For example, the net area of a roof might be 10 squares. However, you might have to provide additional material equal to a roof area requiring 12 squares. A roofing *square* is 100 square feet.

Allowance Factors

The simplest way to account for material required for overcutting and lapping is to use an *allowance factor*. An allowance factor is the ratio of the actual amount of material required to cover the roof (gross roof area) to the net area of roof deck covered:

Allowance factor =
$$\frac{\text{Area Covered (including allowances)}}{\text{Net Roof Area}}$$

Equation 1-12

You can figure the percentage of material overrun by using the allowance factor. Here's an example:

▼ Example 1-10: Assume that it will require 12 squares of material (including allowance for waste and lapping) to cover 10 squares of roof deck. Calculate the allowance factor and the percentage of material allowance.

Allowance factor
$$=$$
 $\frac{12 \text{ squares}}{10 \text{ squares}}$
 $=$ 1.20, or a 20 percent material allowance factor

In later chapters, you'll see that allowance factors can be predicted, based on the roof type, roof size, roof slope, roofing material exposure, and type of roof construction.

Calculating Total Net Roof Area

Since the eaves and ridge of a roof run horizontally, their plan lengths are their actual lengths. And, as you've seen, you can find the actual length of any common rafter by multiplying its plan length by the roof-slope factor in Figure 1-19. So you can use a universal formula to calculate the actual (net) area of any roof that meets the following conditions:

- All roof planes have the same slope
- All hips and valleys are framed at 45 degrees with respect to the eaves

Here's the formula:

Actual (Net) Roof Area = Roof Plan Area x Roof-Slope Factor

Equation 1-13

where Roof Plan Area equals roof area as seen in plan view. The Roof-Slope Factor is from column 2 of Figure 1-19.

▼ Example 1-11: Assuming a roof slope of 5 in 12, find the net area of the roof shown in Figure 1-22.

▼ Example 1-12: Assume a roof slope of 4 in 12, then find the net area of the roof shown in Figure 1-21.

Total Roof Plan Area =
$$(50' \times 22') + (22' \times 11')$$

= 1,342 SF
Net Roof Area = 1,342 SF x 1.054
= 1,415 SF ÷ 100

= 14.15 squares

When the slope of a roof changes from one section to another, you have to do a separate take-off for each area with a different slope. Here's an example:

- ▼ Example 1-13: Compute the net area of the roof in Figure 1-23.
 - Step 1: Section off the drawing, as shown in Figure 1-24, to isolate the two different slopes. Begin with the large 6 in 12 section. Notice you must deduct the triangle formed by the section of 4 in 12 roof (labeled ABC on the drawing). Multiply the length by the width and subtract the area of the triangle:

Roof Plan Area (6 in 12) =
$$(100' \times 48') - (\frac{48' \times 8'}{2})$$

= 4,800 SF - 192 SF
= 4,608 SF

Step 2: Use the Roof-Slope factors from column 2 of Figure 1-19 to find the net roof area for the 6 in 12 roof:

Net Roof Area (6 in 12) =
$$4,608 \text{ SF x } 1.118 = 5,152 \text{ SF}$$

Step 3: Find the area of the 4 in 12 section. Notice that you add the area of the triangle to this section:

Roof Plan Area (4 in 12) =
$$(48' \times 16') + (\frac{48' \times 8'}{2})$$

= $768 \text{ SF} + 192 \text{ SF}$
= 960 SF

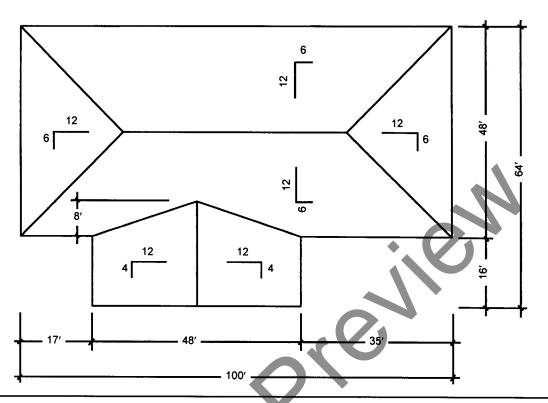


Figure 1-23 Roof with varied slopes

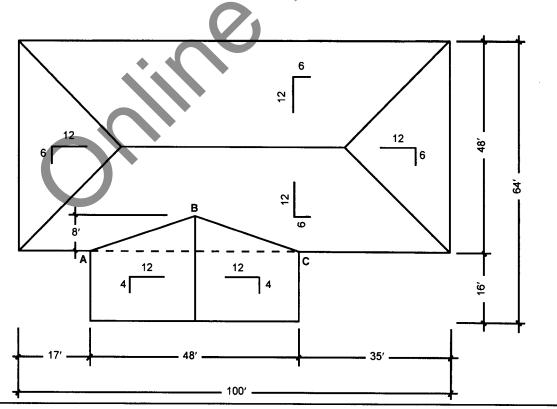


Figure 1-24 Sectioning the roof plan

Step 4: Repeat Step 2 for the 4 in 12 section:

Step 5: Add together the two net areas:

Total Net Roof Area
$$= 5,152 \text{ SF} + 1,012 \text{ SF}$$

 $= 6,164 \text{ SF}$

Roof Overhangs, Hips and Valleys

When you calculate the net area of a roof, be careful you don't omit the roof overhang that extends beyond the walls of the building. (See Figure 1-25.) Also watch for overhangs at interior gable end walls on multi-level roofs like the one in Figure 1-26, and on dormers.

You also need accurate measurements for hips and valleys, which require a variety of roofing materials. Again, refer to Figure 1-19 for conversion factors you can use to calculate the actual lengths for hip and valley rafters. Use the slope factors in column 3 if the hip or valley rafter dimensions are based on the run. Use column 4 if measurements are taken from the plan length. See Figure 1-27.

If the hips and valleys are framed conventionally at a 45-degree angle to the outside walls, you can calculate the plan length with this formula:

Equation 1-14

▼ Example 1-14: Assume a roof slope of 10 in 12, then find the actual length of any hip rafter for the roof in Figure 1-20.

In this illustration, the run of the hip rafter is 10 feet. Refer to column 3 in Figure 1-19 and you see the conversion factor for a 10 in 12 slope is 1.642.

Rafter length = $10' \times 1.642 = 16.42$ linear feet

You can also use the formula above to calculate the plan length based on the run, then use the factor from column 4 in Figure 1-19 to get the actual length:

Plan length = $1.414 \times 10' = 14.14$ linear feet

Rafter length = $14.14 \times 1.161 = 16.42$ linear feet

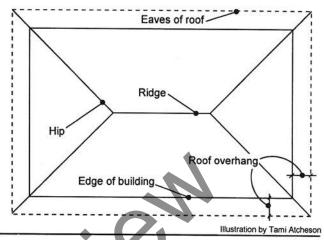


Figure 1-25 Roof overhangs



Figure 1-26 Multi-level roof overhang

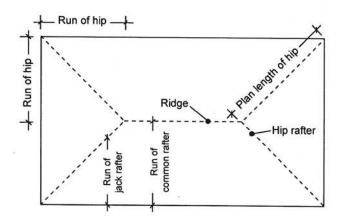


Illustration by Tami Atcheson

Figure 1-27 Lengths of hip rafters

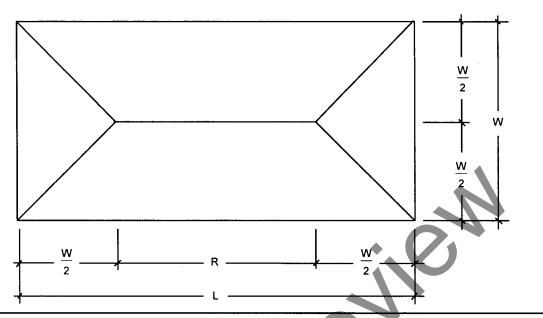


Figure 1-28 Ridge length

Now, what if a building is built with roofs of unequal slopes, such as the one shown in Figure 1-23? You can find the actual length of a valley where the roofs intersect by multiplying the run of the low-sloping roof by the appropriate factor from the table in Appendix B.

▼ Example 1-15: Determine the actual length of each valley of the roof diagrammed in Figure 1-23. The run of the low-sloping roof is 24 feet.

So the actual valley length (using the factor from Appendix B) is:

Valley length = $24' \times 1.247 = 29.93$ linear feet

Length of Ridge (Hip Roofs)

Refer to Figure 1-28. If you assume that the hips are conventionally framed, you find the ridge length on a hip roof with:

Ridge = L -
$$\left[2 \times \left(\frac{W}{2}\right)\right]$$
 = L - W

Equation 1-15

where L equals the length of the roof, and W is the width.

▼ Example 1-16: Determine the ridge length of the roof diagrammed in Figure 1-20.

Ridge = 40' - 20' = 20 linear feet

You can't do the example problems in later chapters if you don't know the formulas in this chapter. Don't go on until you're sure you know how these equations work and how to apply them.

Index

Α	Asbestos 306	Asphalt-laminated paper 362	Bitumen
	Asphalt	Asphalt-saturated cotton . 370, 382	asphalt 303, 37
Accident prevention 424-426	bitumen 297, 333, 335	Asphalt-treated lumber 341	built-up roof . 292-293, 295-31
Acid-flux solder 249	342, 355, 360	Asphaltic	313, 315, 319, 324, 329, 33
Acrylic	cement	paint	coal-tar 302-304, 315, 37
carbide sealers 379	dead-level 310, 320, 337	primer 311, 373, 374	cold-applied
caulk	emulsion 305, 307-310, 374, 378	Attic	cutback in 305, 37
emulsion	flux	inspection 381, 383	storage
polymer binder 226	mastic 305, 378	insulation	types 30
Acrylic-based adhesive 306	plastic cement 98	ventilation 29, 35, 358, 402	Bitumen trap
Actual length, common rafters . 15	primer 97, 296, 300	Average manhour costs 416	Bitumen-saturated cotton. 303, 37
Actual width, roofs 17	Asphalt shingles 73-130		Bituminous fiber pipe 37.
Adhesion, caulk 366	buckling	_	Bituminous paint 66, 192, 24
Adhesive	bundles 108, 111	В	Black steel 27
acrylic-based 306	cap		Blanket insulation 348, 35
bonding	colors	Back-nailing 48, 297-278	Bleaching
cold-process 337	components	Backer rod	Blind nail method 13
heat activated 74	coursing 82-84, 109	Bacteria 328, 376	Blisters 298, 304, 328-33
neoprene	decking	Baffles 57, 198	333, 398, 40
strips 75, 106, 396	dimensional	Ballast 307, 336-337	Blocking 28, 2
Adjustable vent 406	estimating costs 130	Ballasted elastomeric system	Blown insulation
Aggregate	estimating quantities 113-127		Body-colored tile 19
built-up roof 291, 314, 317	fiberglass	Bar-anchored system 343	Bond lines
crushed stone 307, 339	flashing 96-105	Barge board 211	Bonded roof
elastomeric roofing 334, 337	free-tab 81	Barge tiles 208	Bonding adhesive 339, 340-341
grading 305, 307	giant 127-129	Base flashing	Boston hip 240-241, 25
moisture content 307	hexagonal 78, 127-129	asphalt shingles 96-97, 99	Brazing
underlayment	high-slope applications 88	built-up roof 298, 312, 316	Bright plate
Aggregate-surfaced roofs 41, 89	hip units 114-115 individual 78, 80, 127-129	elastomeric roofing 344	British thermal units (Btu) 36
Air circulation 29, 37, 172, 337	installation	slate roofing 246	Broken slates
	interlocking	Base mat 73	Bubbles
Algae-resistant roofing 387	laminated	Base sheet	Buckled deck 2
Alligatoring 329, 330	life expectancy	built-up roof . 297-298, 302-303	Buckling underlayment 62, 13
Allowance factor 18, 42	low-slope applications 88	308-309, 312	Building code 23, 29, 37, 45, 6
Alloy 255, 268, 277, 279, 285, 287	organic	coated 298	. 65, 70, 167, 194, 200, 204, 26
Aluminum	patterns 82-84, 87	fiberglass 36	Building insulation 34
coatings 291, 308, 312, 316, 319	per square requirements . 108-109	roll roofing 131	Building paper 188-19
composites 343	plies	underlayment 37, 47	Building protection 42
flange 321	random-tab 78	vapor retarder 293, 298-299	Built-up roofs 291-33
flashing 65	removing 391	vented 298, 331, 363	aggregate-surfaced 291, 306-30
foil vapor barrier 362	repairing 384	waterproofing 375	base sheets 298-30
paint 382, 392- 393	re-roof, over 395	Basement walls 371	cold-process 305-30
pigment flakes 309	re-roofing with395-398	Basket strainer 409-410	estimating costs 325-326
ridge 403	ribbon coursed 124-127	Batt insulation . 348-350, 357-358	estimating quantities 323-32
roof coating 309-310	ridge units 114-115	Battens	fasteners 29
shim 390	self-sealing	counter 200, 202-203	flashing 311-312, 315-32
shingles 288	slope requirements 76-77	expansion 264	four-ply 303, 30
soffit	square-butt 78	integral 259	insulation 293, 355, 35
solder	square-tab79	metal roofing 260	life expectancy 29
tape	stapling 107-108	seams 266-267, 283, 285-286	membranes 300-30
Aluminum-core shingles 288	starter course 80-81, 113-114	slotted 201	metal roofing over 28
Aluminum-faced insulation	storage 76	spaced 171-172	mineral-surfaced 291, 30
350, 353	stretch 24	strip	repairs 329-33
American method 128-129	strip	tile roofing 200-202, 204	roll-roof
Anchor	tabs		slope 29
bar	thick-butt 78	wood 264, 266	smooth-surfaced 291, 30
clips	three-tab	Bauxite	substrates 24, 27, 36, 292-29
Anodic metal	triple-tab	Bell eaves 171-172	testing
Anti-ponding metal 202-203	two-tab 78, 106	Bellows	three-ply 302, 309
Antimony	UL ratings	Bentonite clay 305	vapor barriers 363-36
Apex tile	underlayment	Bermuda roof 281-282, 284	warranties 327-32
Apprentices	waste factors	Beveled 408	Bull
Apron flashing 168-169, 246, 262	weights	gutter	Butt thickness
Apron flashing : 108-109, 240, 202 Area	wind-resistant 75, 88	Binders, plastic	Butting-up method 395-39
level roof 7-8	Asphalt-faced insulation 337	Bird holes	Butyl caulk 365, 408, 419
sloped roof 17-21	Asphalt-fibrated emulsion 305	Birdstop 203	Butyl rubber
		203	

	Day this title complete here	:. https://goo.gi/3Gp11ii	
C	Chipper 211	Copper-bearing steel 279, 283	nailable 297, 300, 308
	Chlorinated polyethylene. 336, 342	Cork board 353	non-nailable 296-297, 300
	Chlorine bleach 388	Corner	308-309, 313, 315, 331, 339
Caliche 307	Chlorophane 335, 376	laced 187, 194	perforated steel 295
Canoe valley 243-244	Chlorosulfonated polyethylene	woven 187	precast concrete 315
Cant strip		Corner flashing 169, 186, 219, 370	roof 23-24, 32, 76
built-up roof 299, 311-313	Chromium 285	Cornice, open 30, 405	staggered joints 26, 29
	Cleats 245, 247, 249	Cornice temper copper 286	structural cement fiber 300
slate roofing 236, 240		Corrugated metal	structural wood fiber 296
tile roofing 202-203	Clip hangers 409	downspouts 408	tongue and groove 26
wood shingles & shakes 192	Clip-down shingles 127, 128	panels 29, 257, 274, 276	ventilation 295
Cap bead	Clips 249, 285	roofs 24, 29, 271-276	wet-fill
Cap flashing	anchor		
Asphalt shingles 96, 98-100		Counter battens 200, 202-203	wood 296, 300
	edge	•	Delays
built-up roof 299, 316	panel	Counterflashing	Demolition, roofs 390-394
slate roofing 245, 246	storm 206-207, 210, 213	asphalt shingles 96	asphalt shingles 390
Cap sheet	Closed valley 242, 243	built-up roof 298, 312	gravel
built-up roof 299, 311-313	Closed-cut valley 91, 92	316-319, 322	flashings 392
	Closure caps 258	metal roofing 262	metal 391
modified asphalt 309, 316	Closure strip	roofing repair 383, 393	roll 391
roll roofing 131	metal roofing 257, 258, 260, 263	slate roofing 246	shake 390-391
tile roofing 200	tile roofing 203	tile roofing 218-222	slate 391
underlayment	Coal-tar bitumen 303-306	Coursing roll roofing 136-142	tile
Cap shingles 92-95	elastomeric membranes 336	Coxcomb ridge	wood shingles & shakes 390, 391
Cap strip 340	epoxy coatings 379	Craft codes 416	Demolition, siding 392
Capillary action 377	Coated	Cranes	Daily production 412
Capping in	base sheets 298	Cranes	Deterioration
Caps, tin	metals 377	Creosote-treated lumber 341	deck
Cathedral ceiling 202, 364, 403	roll 62	Crickets 96-98, 168, 220	flashing 401
Caulk	sheet 131, 300, 313, 314	222, 246, 262	metal roofing 255
adhesion	Coefficient of expansion	flashing 96, 168, 220, 222	underlayment 29
acrylic	264, 266-279, 286, 321, 323	valley 98	Diagonal
butyl 365, 408, 410	Coefficient of transmission 361-362	Cross seams 269, 286	method 83
doors	Coil stock 289	Cross-bond method 208	pattern 87
epoxy			trails
	Coke	Crossover 321, 322	
estimating quantities 367	Cold asphalt emulsion 305	Crushed file	Dimensional shingles 87
fireproof	Cold-applied bitumen 132, 133	Crushed stone 307, 339	Direct-nail method
latex	300, 359, 372, 373, 376	Cupped shingles 386	Discoloration
life expectancy 365-366	Cold-process adhesive 337	Curb	asphalt shingles 76, 387-388
masonry 99	Cold-process roofing . 48, 305-306	▼ flange	concrete tiles 388
polysulfide 366	Cold-rolled copper 287	flashing 318-319, 341	Diverters
polyurethane 366	Collar beam 25	roof 269	splash 64, 66, 410
* *			
roof repair 383, 402, 410	Color patterning	Curled shingles 385, 389	water
roof repair 383, 402, 410 silicone 365-366	Color patterning		Dolomite 307
roof repair 383, 402, 410	Color patterning 34 Colorless sealers 377 Comb ridge 238-239	Curled shingles 385, 389	Dolomite
roof repair 383, 402, 410 silicone 365-366	Color patterning 34 Colorless sealers 377 Comb ridge 238-239	Curled shingles 385, 389 Cushion strips 374	Dolomite
roof repair 383, 402, 410 silicone 365-366 solvent acrylic 366	Color patterning	Curled shingles 385, 389 Cushion strips 374 Cutback bitumen 303, 305-307	Dolomite
roof repair	Color patterning <td>Curled shingles</td> <td>Dolomite 307 Door flashing 186, 279, 370 Doors 279 insulating 357</td>	Curled shingles	Dolomite 307 Door flashing 186, 279, 370 Doors 279 insulating 357
roof repair	Color patterning	Curled shingles	Dolomite 307 Door flashing 186, 279, 370 Doors 279 fireproof 279 insulating 357 storm 357
roof repair	Color patterning	Curled shingles	Dolomite 307 Door flashing 186, 279, 370 Doors 279 fireproof 279 insulating 357 storm 357 Dormer ridge 89
roof repair	Color patterning	Curled shingles	Dolomite 307 Door flashing 186, 279, 370 Doors 279 fireproof 357 storm 357 Dormer ridge 89 Dormers
roof repair	Color patterning	Curled shingles	Dolomite 307 Door flashing 186, 279, 370 Doors 279 fireproof 279 insulating 357 storm 357 Dormer ridge 89 Dormers asphalt shingles 84-86
roof repair	Color patterning	Curled shingles	Dolomite 307 Door flashing 186, 279, 370 Doors 279 fireproof 279 insulating 357 Dormer ridge 89 Dormers 89-80, 95-96, 100
roof repair	Color patterning	Curled shingles	Dolomite 307 Door flashing 186, 279, 370 Doors 279 fireproof 279 insulating 357 storm 357 Dormer ridge 89 Dormers asphalt shingles 84-86
roof repair	Color patterning	Curled shingles	Dolomite 307 Door flashing 186, 279, 370 Doors 279 fireproof 279 insulating 357 Dormer ridge 89 Dormers 89-80, 95-96, 100
roof repair	Color patterning	Curled shingles	Dolomite 307 Door flashing 186, 279, 370 Doors 279 fireproof 279 insulating 357 storm 357 Dormer ridge 89 Dormers 89 asphalt shingles 84-86 89-90, 95-96, 100 estimating labor 420 flashing 219-220, 246-247 siding removing 392
roof repair	Color patterning	Curled shingles	Dolomite 307 Door flashing 186, 279, 370 Doors 279 fireproof 279 insulating 357 storm 357 Dormer ridge 89 Dormers 89 asphalt shingles 84-86 89-90, 95-96, 100 estimating labor 420 flashing 219-220, 246-247
roof repair	Color patterning	Curled shingles	Dolomite 307 Door flashing 186, 279, 370 Doors 279 fireproof 279 insulating 357 storm 357 Dormer ridge 89 Dormers 89 asphalt shingles 84-86 89-90, 95-96, 100 estimating labor 420 flashing 219-220, 246-247 siding removing 392
roof repair	Color patterning	Curled shingles	Dolomite 307 Door flashing 186, 279, 370 Doors 279 fireproof 279 insulating 357 storm 357 Dormer ridge 89 Dormers 84-86 89-90, 95-96, 100 estimating labor 420 flashing 219-220, 246-247 siding, removing 392 slate roofing 246-247
roof repair	Color patterning	Curled shingles	Dolomite 307 Door flashing 186, 279, 370 Doors 279 fireproof 357 storm 357 Dormer ridge 89 Dormers 89-80 asphalt shingles 84-86 89-90 95-96 100 estimating labor 420 flashing 219-220 246-247 siding, removing 392 slate roofing 246-247 underlayment 64 ventilating 404
roof repair	Color patterning	Curled shingles	Dolomite
roof repair	Color patterning	Curled shingles	Dolomite
roof repair	Color patterning	Curled shingles	Dolomite 307 Door flashing 186, 279, 370 Doors 279 fireproof 279 insulating 357 storm 357 Dormer ridge 89 Dormers 89-80 asphalt shingles 84-86 89-90 95-96 100 estimating labor 420 flashing 219-220 glashing 392 slate roofing 246-247 underlayment 64 ventilating 404 wood shingles & shakes 168-169 Double lock seam 260 Double-coursing 185, 188-189
roof repair	Color patterning	Curled shingles	Dolomite 307 Door flashing 186, 279, 370 Doors 186, 279, 370 fireproof 279 insulating 357 storm 357 Dormer ridge 89 Dormers 89-80, 95-96, 100 estimating labor 420 flashing 219-220, 246-247 siding, removing 392 slate roofing 246-247 underlayment 64 ventilating 404 wood shingles & shakes 168-169 Double lock seam 260 Double-coursing 185, 188-189 Double-coverage
roof repair	Color patterning	Curled shingles	Dolomite
roof repair	Color patterning	Curled shingles	Dolomite
roof repair	Color patterning	Curled shingles	Dolomite
roof repair	Color patterning	Curled shingles	Dolomite
roof repair	Color patterning	Curled shingles	Dolomite
roof repair	Color patterning	Curled shingles	Dolomite
roof repair	Color patterning	Curled shingles	Dolomite
roof repair	Color patterning	Curled shingles	Dolomite
roof repair	Color patterning	Curled shingles	Dolomite
roof repair	Color patterning	Curled shingles	Dolomite
roof repair	Color patterning	Curled shingles	Dolomite
roof repair	Color patterning	Curled shingles	Dolomite
roof repair	Color patterning	Curled shingles	Dolomite
roof repair	Color patterning	Curled shingles	Dolomite
roof repair	Color patterning	Curled shingles	Dolomite

	Day this the complete i	icic. https://goo.gi/oopini	
Dry hip 212, 213	Epoxy caulk	polyester 303, 335, 342	elastomeric roofs 342
Dryer vents	Epoxy resin 410	waterproofing 372, 374	
Drying in	Epoxy sealant, life expectancy 367		felts 301, 307
Dubbing 89		Face grain, plywood 27	Fire-retardant,
	Equations, roofing 430-435	Factors	wood shingles & shakes 159
Dump zones 426	Equiviscous temperature 305	allowance 18, 42	Fireproof doors 279
Duration of project 412	Estimating costs, labor 411-426	hip-slope 14-15	Fishmouths 304, 330
Dutch lap method 128	asphalt shingles 130	percentage-of-increase . 225, 397	Flame-resistant insulation 350
Dutch weave 185	built-up roofs 326	roof-slope 428	Flange
	elastomeric roofing 346	valley length 429	
	insulation		curb
E		valley-slope 14-15	low-profile 321
		waste. See specific material type	rubber 102
F	roll roofing 157	Factory square 36-37, 51	straight
Eaves	slate roofing 254	Fancy-butt wood shingles 186	vent 101-103, 105, 168, 220
bell 171, 172	wood shingles & shakes 196	Fantail hip 240-241	Flash point 304
estimating 18	Estimating costs, materials	Farm tile 372	Flashing
flashing 35, 61-62, 318	asphalt shingles 130	Fascia44	
length 59	built-up roofs325-326		aluminum 65
protection 30, 31, 57, 70, 164-165		cover	apron 🛦 168-169, 246, 262
	elastomeric roofing 346	raised 203, 206	asphalt shingles 96-105
roll roofing 133, 137, 146	metal roofing 289	rake	built-up roof . 311-312, 315-320
roofing repair 383	roll roofing 157	roofing repair 392, 401, 405, 408	cement 47, 344
swept	slate roofing 254	sloping 14	continuous 100, 143
trough 409	wood shingles & shakes 196	tile roofing 202-203, 206, 207	
underlayment 40, 44	Estimating material quantities		217-220, 261-262
units	asphalt shingles 113-127	wood shingles & shakes 164-165	copper 65, 70, 242
	built-up roofs 323-325	Fasteners	245, 247, 287
ventilation		asphalt shingles 106-107	corners. 169, 186, 218-219, 370
Eaves closures	caulk	built-up roof 293-297	cricket 96, 168, 220, 222
EPDM 203	drip edge 42	decking 294	curb 318-319, 341
metal 203, 206	elastomeric roofing 345-346	elastomeric roofing 336, 338	
metal roofing 257	flashing 70-72	240 242 244	demolition
rubber 203, 206	gutters 410		deteriorated 401
	hip units 114-115, 226, 228	mechanical 293-297, 342-344	door 186, 279, 370
tile roofing 202-204, 206	interlayment 58-61	359-360	dormer 219-220, 246-247
Edge clips 29		metal roofs and siding 263	eaves 35, 61-62, 318
Edge strips 37, 138	metal roofing & siding 269-275	slate roofing 244-245	edge
298- 299, 313, 398		staggered nailing . 80, 106, 138	elastomeric roofing 340-342
Edge grain wood shingles 160, 162	ridge units 114-115	tile roofing 204-206	clasiometic rooting 340-342
	roll roofing 144-156		344-345
Edging, roof 40	roofing repair 401-402	wood shingles & shakes 167	end-wali 288-289
	shakes 176-185	Feathering strips 397, 398, 400	EPDM 334
Efflorescence, on tile 379	sheathing	Felt	equipment stand 319-320
Elastomeric roofing 333-346	slate roofing 249-254	asphalt-saturated 36, 131, 291	estimating 70-72
ballasted 336-339	tile roofing	buckling 37	C '1
composite 343-344	tile roofing 225-226	coated 36, 291, 298, 300	
CPE 336, 342	underlayment49-56		fiberglass 316-317, 370
CSPE	valley flashing	exposure	flat roof penetration 318-320
	waterproofing 375-376	organic 37, 301	foundation 370
elasticity	wood shingles & shakes . 176-185	roofing 26, 31	front-wall 101
EPDM 336-340	Ethyl alcohol 379	shim 390	gable 289
estimating costs 346	Exceeding dead load 27	slate-faced 309	gauge 65
estimating quantities 345-346	Exhaust fans 362, 403	strips	head
flashing 340-342, 344-345	Expanded insulation	tar-saturated 36, 291, 315	
fully-adhered 336-337, 339			hip 170
hypalon 335, 343	polystyrene 359	tearing 37	J-bead 219
insulation	urethane	warped 26	lead 65, 70
life and state 200 242 242	Expansion 310, 337, 359, 366, 408	waterproofing 373-375	leaks 384
life expectancy 338, 342-343	Expansion batten 264	Fiberboard	metal roofing 261-262
liquid	Expansion cleat 258-259, 266	high-density 339	non-metal 67-68
mechanically-fastened . 336, 340	Expansion coefficient 264, 266-267	insulation 297, 298, 359	pan 210, 217-219, 222
neoprene		rigid	pari
PIB 336	Expansion joint sealers 369	Fibered asphalt mastic 373	parapet wall 315-318
PVC 333, 336	Expansion joints 315, 319		pipe
silicone		Fiberglass	PVC 317
		asphalt-saturated 36-37, 301	rake 210-211
traffic pads 314	Exposed insulation 354	corrugated sheets 275	ridge 170, 210
urethane 335	Exposed-frame ceiling 360	fabric 303, 372, 379	roof edge 315, 317, 340
waste factors 345	Exposed-nail method 135, 139	felts, built-up roof 300, 301	saddle 70, 96, 168-169,
Elastomeric waterproofing 373	141, 144, 147		sealers
Elbow 408-410	Exposure gauge 422	felts, waterproofing 360, 373, 375	sealers 305-306
Electric thermal wire 63	Exposure, weather		shake roof 65, 70
Electrolysis 245	asphalt shingles 82, 106, 107, 111	flashing	sidewall shingles 288
		insulation 339, 348-350, 360	skylights 315-316
Emery	built-up roof 301-303	insulation, built-up roof 295	slate roofing 245-249
Emulsified asphalt 373, 374	decking 30-31	298, 314	soil stack 101-105, 220, 223, 344
Lemilation 205	re-roofing 396-397	shingles 24, 38-40	spandrel 370
Emulsifier 305	roll roofing 132	underlayment	
Enamel-coated shingles 288			step 97, 99-100, 168, 169, 393
Enamel-coated shingles 288	sheathing 30-32		46
Enamel-coated shingles 288 End caps 410	sheathing 30-32	Fiberglass shingles. See also	through-wall 370
Enamel-coated shingles 288 End caps 410 End covers 258	sheathing 30-32 underlayment 45, 57, 58	Fiberglass shingles. See also Asphalt shingles	tile roofing 210, 213-223
Enamel-coated shingles 288 End caps 410 End covers 258 End laps 45, 46, 274, 309	sheathing 30-32	Fiberglass shingles. See also	
Enamel-coated shingles 288 End caps 410 End covers 258 End laps 45, 46, 274, 309 End-wall flashing 288-289	sheathing	Fiberglass shingles. See also Asphalt shingles laminated	tile roofing 210, 213-223 tin 65, 245
Enamel-coated shingles 288 End caps 410 End covers 258 End laps 45, 46, 274, 309 End-wall flashing 288-289 Envelope strip 299, 313	sheathing 30-32 underlayment 45, 57, 58	Fiberglass shingles. See also Asphalt shingles laminated	tile roofing 210, 213-223 tin 65, 245 upper roof edge flashing 142
Enamel-coated shingles 288 End caps 410 End covers 258 End laps 45, 46, 274, 309 End-wall flashing 288-289	sheathing	Fiberglass shingles. See also Asphalt shingles laminated	tile roofing 210, 213-223 tin 65, 245 upper roof edge flashing 142 vertical wall 99-101
Enamel-coated shingles 288 End caps 410 End covers 258 End laps 45, 46, 274, 309 End-wall flashing 288-289 Envelope strip 299, 313	sheathing	Fiberglass shingles. See also Asphalt shingles laminated	tile roofing 210, 213-223 tin 65, 245 upper roof edge flashing 142 vertical wall
Enamel-coated shingles 288 End caps 410 End covers 258 End laps 45, 46, 274, 309 End-wall flashing 288-289 Envelope strip 299, 313 EPDM elastomeric systems 337-342 flashing 334	sheathing	Fiberglass shingles. See also Asphalt shingles laminated	tile roofing
Enamel-coated shingles 288 End caps 410 End covers 258 End laps 45, 46, 274, 309 End-wall flashing 288-289 Envelope strip 299, 313 EPDM elastomeric systems 337-342	sheathing	Fiberglass shingles. See also Asphalt shingles laminated	tile roofing 210, 213-223 tin 65, 245 upper roof edge flashing 142 vertical wall

	Buy this title complete here	e: https://goo.gl/SGp1nl	
wood shingles & shakes 65, 70	Friezeboard 405	Hand lugs 206	Insulation 347-362
192-194	Full-lace valley 382	Handsplit wood shakes 162	aluminum-faced 350, 353
Z-bar	Fully-adhered system 338, 343, 344		asphalt-faced 337
zinc 65, 286	Fungus	Hard copper 286	attic
Flashing, base	built-up roof 328	Hard lead 245, 286	batt 348-350, 357-358
asphalt shingles 96-97, 99	roofing repair 383, 387	Head flashing 370	benefits
	waterproofing 376	Head lap	blanket
built-up roof 298, 312, 316	waterproofing		
elastomeric roofing 344	wood shingles & shakes 159-160	asphalt shingles 111-112	blown
slate roofing 246	Furring strips 192	slate roofing 234, 235	building
Flashing, cap	Fusion 303	238, 249, 250	cellular glass 360, 363
asphalt shingles 96, 98-100		Head lugs 199	ceiling 61-63, 351, 356-358, 402
built-up roof 299, 316	•	Headers 62, 63	compressed 312
slate roofing 245, 246	G	Heat aging 343	fiberboard 297-298, 359
Flashing, chimney		Heat loss, interior 62	flame resistant 350
asphalt shingles 96-100	Gable	Heat transmission 361	floor
metal roofing 261-262	flashing 289	Heat-activated adhesive 74	foam 337, 343, 348
roofing repair 382, 393	molding 164	Heavy-load bearing decks 315	
slate roofing 246-247	overhang	Hexagonal shingles 395	foil-faced 350, 354
tile roofing 168-169, 220, 222	roof landing	High-density fiberboard 339	installation
Flashing, counter	Gable-end vent 406	High-tin solder 268	lightweight 293-294
asphalt shingles 96	Galvanic corrosion 269	High-wind precautions	lightweight concrete fill 355
built-up roof 298, 312	Galvanized metal	asphalt shingles 81, 93	loose fill 350-351
316-319, 322	drip edges 40	built-up roof 307	masonry wall 350-352
metal roofing 262	flashing 65	elastomeric roofing 337, 340	mineral fiber
roofing repair 383, 393	metal roofing 272, 276	roofing repair 384	mobile home
slate roofing 246	roofing repair 385-386, 390	underlayment	paper-faced 349
tile roofing 218-222	Galvanized steel shingles 288	Hin	perimeter 353-355
Flashing, roll roofing 134, 142-143	Gauged shingle patterns 185	caps	perlite
built-up roof 305	Glass bead binder	covers 136, 137, 139	phenol formaldehyde 339
repair	Glass fiber mats	140, 142, 269	polystyrene 334, 339
underlayment	Glass, insulating	flashing 170, 240, 392	
Flashing, valley	Glaze coat, built-up roof. 303, 307	underlayment 45, 51	polyurethane 335, 353-354
asphalt shingles 80		Hip (jack) rafter 13-14, 21	poured
metal roofing	Glazed tile 198	Hip roof landing 34	rigid 171, 173, 296, 334
roll roofing 134	Gooseneck	Hip units	337, 346, 353, 359-360, 398
tile roofing 200, 213-216	Graded mineral aggregate 305, 307	asphalt shingles 92-95, 109	rigid-fit 349
underlayment 35, 50, 64-72	Graduated roof, slate 232-234	111, 114-115	rock wool 348, 350, 361
wood shingles & shakes 164	237, 242	gross roof area 18, 51	roof 292, 298-301, 309-311
Flashing, vent	Gravel 307, 338, 339, 392	roll roofing 145	315, 321, 337-338, 340, 342-343
asphalt shingles 101-105	Gravel stop 41	roofing repair 392	356, 358-360
elastomeric roofing 344-345	built-up roof 299, 317-318	slate roofing 241, 251	slab 355
roll roofing 142-143	elastomeric roofing 340	tile roofing 211-213, 226, 228	sound-control batts 349
slate roofing 248	Green concrete 378	wood shingles & shakes	sprayed 359-360
tile roofing 220, 223-224	Green lumber 26	169-170, 178	sprayed foam 353-355
Flat asphalt 373	Gross roof area 17-18	Hip-ridge junctures 93, 94	stops 297, 317
Flat seam, metal roofing 260	Gross vent area 402	Hip-slope factors 14-15	tapered 320, 354
285-287	Gutters	Hooded pitch pan 319, 320	unfaced 349
Flat slate 232, 235	basket 410	Horizontal supports 25	vermiculite 351-352
Flat spade 391	built-up roof 292	Horse feathers 192	wall 336, 353, 356-357
Flatgrain wood shingles . 160, 162	debris	Hot-dip process 255, 279	Insulation, R-values
389, 390	estimating quantities 410	Hourly production 412	blown fiberglass 352
Flexible asphalt	half-round 408	Humidity, relative 29	blown rock wool 352
Flood coat 305, 306, 307	hangers 408-410	Hurricane precautions 48, 206	calculating 361-362
Floor insulation 356, 362, 365	molded 409	Hydration 372	fiberglass batt 349
Flue	ogee 408	Hydrolithic cement 379	loose fill 350
Fluted metal deck 257	outlet 409	Hydrostatic head 370, 376, 377	recommendations 356
Fly rafter	rectangular 408	Hypalon roofing 338	rigid
Foam insulation 292, 337, 348	round 408		rock wool 349
	roofing repair. 386, 393, 407-410		Insurance
glass 343, 353, 359	run	_	homeowner's 24, 197
Foil-faced insulation 349, 350	spikes	ľ	
Foot traffic	straps 408-410		workers' compensation 424
built-up roof 292, 307	wood shingles & shakes 165	Ice damage precautions	Integral battens 259
	_	asphalt shingles 88, 96	_
	Gypsum decks 295, 298, 300, 333	gutters 408, 410	Integral standing seam 269 Interior heat loss 62
metal roofing 257, 264			
roofing repair 381, 396, 401	insulation 307, 354, 355	ice dams 61-63	Interior partitions
slate roofing		ice shields 62	Interlayment 32, 38-39
underlayment	и	insulation	57-58, 162, 164
Forklifts	Н	sheathing	coverage
Foundation flashing 370	IIail damaga	underlayment 61-63	estimating quantities 58-61
Foundation, pier and beam 364	Hail damage	Impact marks 389	Interply bitumen 327, 373
Four-ply, built-up roof 302, 309	built-up roof 308	Inert fillers	Iron oxide 377
Four-ply, waterproofing 373-374	elastomeric roofing 335	Infrared radiation 342, 350	Iron shingles 288
Framing, ladder 23	metal roofing 288	Injuries, roofing 334	Iron staining 387
Free lime	repairing 384, 388-390	Inlet vents 403, 404	Isbutylene-isoprene elastomers 376
Free-tab shingles80	Half pattern 82	Insulated doors 357	Isocyanurate foam insulation
Freezebacks	Half-round gutter 408	Insulating glass 357	354, 359

J	skirt 66, 215-216, 223	kiln-dried 26	corrugated sheets 274-275
	sleeve 101	pressure-treated 202	per square 269-272
J channel	soaker 210-213	scrap 26	terne metal 280-285
Jack rafter 13-14	strips 245		Metal roofing, waste factors
run	Lead-tin alloy	M	
Job complexity 411, 420	head 409, 410	141	copper
Job delays	strap 409	Machine-grooved shakes. 163, 186	galvanized steel panels 272
Joints	Leaks	Malleted joints 265	terne metal 280-285
expansion 315, 319, 321-322, 375	asphalt shingles 105	Manhours, estimating labor	Metal shingles 24, 38, 288-289
malleted 265	chimneys 382	costs 411-426	Metal siding 269, 273, 278
mitered 169	eaves	asphalt shingles 130	aluminum 277
staggered 26, 29	flashings . 61-62, 64, 69, 383-384	built-up roofs 326	estimating quantities 269-270, 274
Joint spacing, plywood 29	metal roofing 281-284	elastomeric roofing 346	siding panels 263
Joint tape	mid-roof 384	insulation 351	terne
Joists	repairing	metal roofing 289	Micrometer
Junctures	tile roofing 208	roll roofing 157	Mildew
apex 194 concave 193	underlayment	slate roofing 254	Mineral
convex 193	valleys 383	tile roofing 229 wood shingles & shakes 196	colloids
Jute	vent	Mansard roofs . 171-172, 195, 256	fiber insulation 353
52.0	wood shingles & shakes 381, 385	Marble chips 307	fillers 309
14	Life expectancy	Masonry	granules 73-74, 131
K	asphalt shingles	asphalt shingles 99	308-309, 384
	built-up roofing 291	built-up roofing 311, 316	stabilizers
K-values	butyl caulk 365 CPE elastomeric 342	insulation 350	Mineral spirits 309
Kaolin	EPDM elastomeric 338	waterproofing 371, 377-379	Mineral surfaced roll roofing
Kerosene 424 Kettle	epoxy sealant	wood shingles & shakes 192	Mineral-surfaced roll roofing
Keys	fiberglass shingles 40, 73	Mastic	See also Roll roofing
Kiln-dried lumber 26	hypalon elastomeric 343	asphalt 305, 373, 378 Material waste 5	built-up roofing 300, 308
Knots 165	metal roofing 255	Maximum span for plywood 28	roofing repair 394
	polysulfide caulk 366	Mean temperature 24	slate roofing 242
•	polyurethane caulk 366	Measuring roofs 5-6	tile roofing 214, 220-221, 223
L	roll roofing 131	Mechanical fasteners	vent flashing 105
I beneficie	silicone caulk 366	built-up roof 293, 295-297	underlayment 38, 48-49
L-brackets	slate roofing 40, 231	elastomeric roofing 336, 338	64, 67-68
adjusting 414, 418-421	solvent acrylic caulk 366 tile roofing 40, 197	340, 342-344	waste factors 152-156 Minimum live load 27
asphalt shingles 130	wood shingles & shakes 159	insulation 359-360	Minimum roof slope 31, 38-39
built-up roof 326	Lightning	Membrane	Minimum span, plywood 28
elastomeric roofing 346	Lightweight insulating concrete	built-up roof 300-303 elastomeric 336	Minimum underlayment 37
estimating 411-426	297, 333, 338, 355	vented 298	Miter 409-410
metal roofing 289	Limestone 73, 307	Membrane roofing 291	Mitered corner 187
per unit 411-412	Limited service warranty 327	Metal	Mitered hip slates 239-241
production rates 411-412	Liquid	clips 66-67	Mitered joints 169
published 415-418 reducing 420	elastomers	closures 201, 206	Mitered tiles
roll roofing 157	water repellents 303	coatings 255	Mobile home insulation 350 Mobile placers 423
slate roofing 254	Live load	decks 293	Modification factor 419-420
wood shingles & shakes 196	Loads	eaves drip 207, 211	Modified bitumen asphalt (MBA).
Laced corner 187, 194	dead	foil composites 377 patches 26, 392	
Lacing 57-58	live 27-28	valley flashing 64-67, 383	Moisture content of aggregate 307
Ladder framing 23	uneven	Metal roof decks 310, 359	Mold
Ladders 41, 425	Lock seam 247, 269	roofing repair 382, 391, 395	Molded gutter 409
Laminated	Lock-down shingle 127-128	Metal roof overhangs 257	Mopping, spot 296, 298
fiberglass shingles	Locking tab 127-128	Metal roofing 255-289	309, 331, 337
roof decking 32	Long terne 279 Long-life roofs 37, 40, 131	aluminum 277-278	Mortar
Lap areas 51	Lookout rafters	batten seams 259	built-up roofing 316
caulk 336, 340-341, 343-344	Loose	copper 286-287	dampproofing 378 flashing 98-100, 370
cement 336, 342	insulation 357	corrugated 24, 29, 271-276 decking requirements 256-257	roofing repairs 382, 384
head 111-112	knots 27	estimating labor costs 289	slate roofing 242
234-235, 238, 249-250	mortar 383	fasteners 263	tile roofing 198, 203-212
Schmid 274	shingles 384	flashings 261-262	217, 224
top . 45, 111-112, 197, 200, 208	Loosely-laid systems 334, 338	galvanized 270-271	waterproofing 372
underlayment 43, 45, 51	339, 343	lead	Mortar-set method 48
Last strip width 150	Louvers 402, 404	life expectancy 255	Moss 159-160
Latex caulk	Low-slope roofs 28 35	monel	Muriatic acid 256
Lead Lead	Low-slope roofs 28, 35 159, 162, 303	ridges 260	
apron	Lugs 198-199, 206	stainless steel 279-280, 285	
flange 220, 223	Lumber	standing seams 258	N
flashing 65, 70	asphalt treated 341	terne 278-284	
roofing	concrete forms 26	valleys 261	Nail hole 382, 384, 385
saddle 69	creosote-treated 341	Metal roofing, estimating quantities	Nailable decks, built-up roofs
shield 245	green 26	copper 286-287	309, 311, 313, 318, 331

	_ u, u u cop.c.c	c. https://goo.g//oop hii	
Nailing flange 318	asphaltic 377	Plywood panels	fiberglass 349, 352
		clips	loose fill 350
Nailing, plywood 29	bituminous 66, 192, 245		
Nailing strips	plaster bond 378	spans 27	recommendations 356
built-up roof 313	vapor-retarder 364	thickness 28	rigid
	Painting galvanized metal 256	tongue and groove 29	rock wool 349, 352
sheathing	ramining garvanized metal 250		
slate roofing 238, 244	Pan flashing, tile roofing. 206, 208	Polyester fabric 303	Racking 86-87
wood shingles & shakes 171	210, 217-219, 222	Polyester polyurethane foam	Radiant heat 354
Nails. See Fasteners	Panel clips 258	sealant	Rafter extension 405
National Construction Estimator,	Panels	Polyester-reinforced fabrics	Rafter spacing 27, 29
labor costs 411-426	concealed clip 278	335, 342	Rafters 13
asphalt shingles 130	corrugated metal 29, 257	Polyethylene	actual lengths 14-15
			common
built-up roofs 326	274, 276, 295	film 355, 370	
elastomeric roofing 346	job-fabricated seams 265-266	rope	fly 24
metal roofing 289	pre-cut metal 259	Polyisobutylene 336	heel-cut 14
	uncoated metal 276	Polyisocyanurate insulation	hip
production rates 411-412	uncoated metal		
published costs 415-421	vented metal 338		hip jack 13-14
roll roofing 157	Paper, building 188-191	Polysiloxane	lookout 23-24
sheathing	asphalt-laminated 362	Polystyrene beads 351	mid-span
Sileauling			
slate roofing 254	rosin 39, 297, 300, 313, 360	Polystyrene foam insulation 334	plan length
tile roofing 229	rosin-sized 300, 308-309	Polystyrene insulation 339	ridge 13
unit prices	Paper-faced insulation 349	343, 354, 360	run 14, 21
	<u> </u>	Polysulfide caulk 365	tail-cut
wood shingles & shakes 196	Paper-pulp board 371		tan-cut
Negative method 7-8	Parapet wall flashing	Polyurethane caulk 365	types 13-14
Neoprene 344, 376	built-up roofs . 309-312, 315-318	Polyurethane insulation 335	▲ valley 13-14
adhesive 306	elastomeric roofing 341		valley jack 13-14
		D-1	
sealants 370	metal roofing 262	Polyvinyl chloride 336, 343	Raised fascia 203, 206
Neoprene-hypalon roofing 336	underlayment		Rake fascia 24
Net roof area 17-19, 21	Parge coat 378-379	built-up roof 202 303	Rake tiles 208-210, 213, 226
		built-up roof 292, 303	
	Particleboard, compressed 353		Rakes 23, 24
Net vent area 402, 404-405	Paver blocks 339	elastomeric roofing 334	roll roofing 134-139, 146
Nickel 285	Pavers 337, 339	Porous substrates 301	shingles 84, 164, 177
No-tab shingles 93, 107	Penetrating oils 306	Positive method 7-8	underlayment 40, 43, 52
Non-metal valley flashing 67-68		Desired invalation 251	
	Percentage-of-increase factor	Poured insulation 351	Random pattern 82-83, 87
Non-nailable decks		Power lines, overhead 426	Random slates 234, 237
built-up roof 296, 309, 313	Perforated pipe 372	Power tools 423, 424	Rebutted shingles 185
315, 331	Perforated soffit 403, 404	Precast concrete decks 315	Recess
elastomeric roofing 339	Perforated steel deck 295		Recommended live loads 28
Non-skid surface 335		Precast planks	
	Perimeter of roof 8-9, 17, 42	Precoating 245	Recovery board
Nose lugs 198-199	Perimeter insulation 355	Precut metal panels 259	Rectangular gutter 408
		1 recut frictal pariets 237	
Nosing 40		•	
Nosing 40	Periphery 8	Precut shingle 166-167	Redwood 270
Nosing 40 Number of eaves units 111	Periphery 8 Perlite board . 298, 313, 354, 360	Precut shingle 166-167 Prefabricated units	Redwood
Nosing 40	Periphery 8 Perlite board . 298, 313, 354, 360 Phasing, built-up roof 310	Precut shingle 166-167 Prefabricated units apex tile 212	Redwood 270 Redwood shingles 160 Reglet 341
Nosing 40 Number of eaves units 111	Periphery	Precut shingle 166-167 Prefabricated units	Redwood270Redwood shingles160Reglet341Reinforced mineral fillers309
Nosing	Periphery 8 Perlite board . 298, 313, 354, 360 Phasing, built-up roof 310	Precut shingle 166-167 Prefabricated units apex tile 212 hip	Redwood270Redwood shingles160Reglet341Reinforced mineral fillers309
Nosing 40 Number of eaves units 111	Periphery	Precut shingle	Redwood270Redwood shingles160Reglet341Reinforced mineral fillers309Reinforced polyester sheets308
Nosing	Periphery	Precut shingle	Redwood
Nosing	Periphery	Precut shingle 166-167 Prefabricated units 212 apex tile 215 hip 115 ridge 115 Prefabrication 414 Preformed drip edge 258	Redwood
Nosing	Periphery	Precut shingle	Redwood270Redwood shingles160Reglet341Reinforced mineral fillers309Reinforced polyester sheets308335Rejointed shingles186Rejuvenation329
Nosing	Periphery	Precut shingle 166-167 Prefabricated units 212 apex tile 212 hip 115 ridge 115 Prefabrication 414 Preformed drip edge 258 Preformed pans 265-266	Redwood270Redwood shingles160Reglet341Reinforced mineral fillers309Reinforced polyester sheets308335Rejointed shingles186Rejuvenation329
Nosing	Periphery	Precut shingle 166-167 Prefabricated units 212 apex tile 215 hip 115 ridge 115 Prefabrication 414 Preformed drip edge 258 Preformed pans 265-266 Pressure-cleaning 387	Redwood 270 Redwood shingles 160 Reglet 341 Reinforced mineral fillers 309 Reinforced polyester sheets 308 335 Rejointed shingles 186 Rejuvenation 329 Relative humidity 29
Nosing	Periphery	Precut shingle 166-167 Prefabricated units 212 apex tile 215 hip 115 ridge 115 Prefabrication 414 Preformed drip edge 258 Preformed pans 265-266 Pressure-cleaning 387 Pressure-treated lumber 202	Redwood 270 Redwood shingles 160 Reglet 341 Reinforced mineral fillers 309 Reinforced polyester sheets 308 335 Rejointed shingles 186 Rejuvenation 329 Relative humidity 29 Relief vents 295, 298, 319
Nosing	Periphery 8 Perlite board 298, 313, 354, 360 Phasing, built-up roof 310 Phenol formaldehyde insulation 339 Pier-and-beam foundation 364 Pine shingles 364 Pine shingles 372 Pipe bituminous fiber 372 Perforated 372 Pipe flashing 318-319 Pipe penetrations 300, 369	Precut shingle 166-167 Prefabricated units 212 hip 115 ridge 115 Prefabrication 414 Preformed drip edge 258 Preformed pans 265-266 Pressure-cleaning 387 Pressure-treated lumber 202 Pressure-treated wood shingles 160	Redwood 270 Redwood shingles 160 Reglet 341 Reinforced mineral fillers 309 Reinforced polyester sheets 308 335 Rejointed shingles 186 Rejuvenation 329 Relative humidity 29 Relief vents 295, 298, 319 Repairing
Nosing	Periphery 8 Perlite board 298, 313, 354, 360 Phasing, built-up roof 310 Phenol formaldehyde insulation 339 Pier-and-beam foundation 364 Pine shingles 160 Pipe bituminous fiber 372 perforated 372 Pipe flashing 318-319 Pipe penetrations 300, 369 Pitch 11, 77, 236	Precut shingle 166-167 Prefabricated units 212 apex tile 212 hip 115 ridge 115 Prefabrication 414 Preformed drip edge 258 Preformed pans 265-266 Pressure-cleaning 387 Pressure-treated lumber 202 Pressure-treated wood shingles 160 Prices, labor unit 414	Redwood 270 Redwood shingles 160 Reglet 341 Reinforced mineral fillers 309 Reinforced polyester sheets 308 . 335 Rejointed shingles 186 Rejuvenation 329 Relative humidity 29 Relief vents 295, 298, 319 Repairing asphalt shingles 384-385
Nosing	Periphery 8 Perlite board 298, 313, 354, 360 Phasing, built-up roof 310 Phenol formaldehyde insulation 339 Pier-and-beam foundation 364 Pine shingles 160 Pipe 510 bituminous fiber 372 perforated 372 Pipe flashing 318-319 Pipe penetrations 300, 369 Pitch 11, 77, 236 pan 319-320	Precut shingle 166-167 Prefabricated units 212 apex tile 212 hip 115 ridge 115 Prefabrication 414 Preformed drip edge 258 Preformed pans 265-266 Pressure-cleaning 387 Pressure-treated lumber 202 Pressure-treated wood shingles 160 Prices, labor unit 414	Redwood 270 Redwood shingles 160 Reglet 341 Reinforced mineral fillers 309 Reinforced polyester sheets 308 . 335 Rejointed shingles 186 Rejuvenation 329 Relative humidity 29 Relief vents 295, 298, 319 Repairing asphalt shingles 384-385
Nosing	Periphery 8 Perlite board 298, 313, 354, 360 Phasing, built-up roof 310 Phenol formaldehyde insulation 339 Pier-and-beam foundation 364 Pine shingles 364 Pine shingles 372 perforated 372 perforated 372 Pipe flashing 318-319 Pipe penetrations 300, 369 Pitch 11, 77, 236 pan 319-320	Precut shingle 166-167 Prefabricated units 212 apex tile 212 hip 115 ridge 115 Prefabrication 414 Preformed drip edge 258 Preformed pans↓ 265-266 Pressure-cleaning 387 Pressure-treated lumber 202 Pressure-treated wood shingles 160 Prices, labor unit 414 Production rates 411-412	Redwood 270 Redwood shingles 160 Reglet 341 Reinforced mineral fillers 309 Reinforced polyester sheets 308 . 335 Rejointed shingles 186 Rejuvenation 329 Relative humidity 29 Relief vents 295, 298, 319 Repairing asphalt shingles 384-385 built-up roof 329-330
Nosing	Periphery 8 Perlite board 298, 313, 354, 360 Phasing, built-up roof 310 Phenol formaldehyde insulation 339 Pier-and-beam foundation 364 Pine shingles 364 Pine shingles 372 perforated 372 perforated 372 Pipe flashing 318-319 Pipe penetrations 300, 369 Pitch 11, 77, 236 pan 319-320	Precut shingle	Redwood 270 Redwood shingles 160 Reglet 341 Reinforced mineral fillers 309 Reinforced polyester sheets 308 . 335 Rejointed shingles 186 Rejuvenation 329 Relative humidity 29 Releief vents 295, 298, 319 Repairing asphalt shingles 384-385 built-up roof 329-330 shakes 385
Nosing	Periphery 8 Perlite board 298, 313, 354, 360 Phasing, built-up roof 310 Phenol formaldehyde insulation 339 Pier-and-beam foundation 364 Pine shingles 160 Pipe bituminous fiber 372 perforated 372 Pipe flashing 318-319 Pipe penetrations 300, 369 Pitch 11, 77, 236 pan 319-320 starter 289 Pitch bitumen 292, 297	Precut shingle 166-167 Prefabricated units 212 apex tile 212 hip 115 ridge 115 Prefabrication 414 Preformed drip edge 258 Preformed pans↓ 265-266 Pressure-cleaning 387 Pressure-treated lumber 202 Pressure-treated wood shingles 160 Prices, labor unit 414 Production rates 411-412 maximizing 420, 422-424 required 413	Redwood 270 Redwood shingles 160 Reglet 341 Reinforced mineral fillers 309 Reinforced polyester sheets 308 . 335 Rejointed shingles 186 Rejuvenation 329 Relative humidity 29 Relief vents 295, 298, 319 Repairing 384-385 built-up roof 329-330 shakes 385 slates 386
Nosing 40 Number of eaves units 111 Number of slates required 250	Periphery 8 Perlite board 298, 313, 354, 360 Phasing, built-up roof 310 Phenol formaldehyde insulation 339 Pier-and-beam foundation 364 Pine shingles 160 Pipe 372 perforated 372 Pipe flashing 318-319 Pipe penetrations 300, 369 Pitch 11, 77, 236 pan 319-320 starter 289 Pitch bitumen 292, 297 10, 333, 342, 355	Precut shingle	Redwood 270 Redwood shingles 160 Reglet 341 Reinforced mineral fillers 309 Reinforced polyester sheets 308 . 335 Rejointed shingles 186 Rejuvenation 329 Relative humidity 29 Releief vents 295, 298, 319 Repairing asphalt shingles 384-385 built-up roof 329-330 shakes 385
Nosing	Periphery 8 Perlite board 298, 313, 354, 360 Phasing, built-up roof 310 Phenol formaldehyde insulation 339 Pier-and-beam foundation 364 Pine shingles 160 Pipe 5 bituminous fiber 372 perforated 372 Pipe flashing 318-319 Pipe penetrations 300, 369 Pitch 11, 77, 236 pan 319-320 starter 289 Pitch bitumen 292, 297 10, 333, 342, 355 Pits in shingles 388	Precut shingle 166-167 Prefabricated units 212 apex tile 212 hip 115 ridge 115 Prefabrication 414 Preformed drip edge 258 Preformed pans↓ 265-266 Pressure-cleaning 387 Pressure-treated lumber 202 Pressure-treated wood shingles 160 Prices, labor unit 414 Production rates 411-412 maximizing 420, 422-424 required 413	Redwood 270 Redwood shingles 160 Reglet 341 Reinforced mineral fillers 309 Reinforced polyester sheets 308 335 Rejointed shingles 186 Rejuvenation 329 Relative humidity 29 Relief vents 295, 298, 319 Repairing 384-385 built-up roof 329-330 shakes 385 slates 386 splits 390
Nosing 40	Periphery 8 Perlite board 298, 313, 354, 360 Phasing, built-up roof 310 Phenol formaldehyde insulation 339 Pier-and-beam foundation 364 Pine shingles 160 Pipe 372 perforated 372 Pipe flashing 318-319 Pipe penetrations 300, 369 Pitch 11, 77, 236 pan 319-320 starter 289 Pitch bitumen 292, 297 10, 333, 342, 355 Pits in shingles 388 Plan area 7, 19	Precut shingle 166-167 Prefabricated units apex tile 212 hip 115 115 ridge 115 115 Prefabrication 414 44 Preformed drip edge 258 258 Preformed pans 265-266 258 Pressure-cleaning 387 387 Pressure-treated lumber 202 202 Pressure-treated wood shingles 160 Prices, labor unit 414 Production rates 411-412 maximizing 420, 422-424 required 413 Profit 415 Protection board 415	Redwood 270 Redwood shingles 160 Reglet 341 Reinforced mineral fillers 309 Reinforced polyester sheets 308 335 Rejointed shingles 186 Rejuvenation 329 Relative humidity 29 Relief vents 295, 298, 319 Repairing 384-385 built-up roof 329-330 shakes 385 slates 386 splits 390 valleys 383
Nosing	Periphery 8 Perlite board 298, 313, 354, 360 Phasing, built-up roof 310 Phenol formaldehyde insulation 339 Pier-and-beam foundation 364 Pine shingles 160 Pipe 372 perforated 372 Pipe flashing 318-319 Pipe penetrations 300, 369 Pitch 11, 77, 236 pan 319-320 starter 289 Pitch bitumen 292, 297 10, 333, 342, 355 Pits in shingles 388 Plan area 7, 19	Precut shingle . 166-167 Prefabricated units apex tile	Redwood 270 Redwood shingles 160 Reglet 341 Reinforced mineral fillers 309 Reinforced polyester sheets 308 335 Rejointed shingles 186 Rejuvenation 329 Relative humidity 29 Relief vents 295, 298, 319 Repairing asphalt shingles 384-385 built-up roof 329-330 shakes 385 slates 386 splits 390 valleys 383 wood shingles 385
Nosing 40 Number of eaves units 111 Number of slates required 250	Periphery 8 Perlite board 298, 313, 354, 360 Phasing, built-up roof 310 Phenol formaldehyde insulation 339 Pier-and-beam foundation 364 Pine shingles 160 Pipe 372 perforated 372 Pipe flashing 318-319 Pipe penetrations 300, 369 Pitch 11, 77, 236 pan 319-320 starter 289 Pitch bitumen 292, 297 . 10, 333, 342, 355 Pits in shingles 388 Plan area 7, 19 Plan length 21	Precut shingle 166-167 Prefabricated units apex tile 212 hip 115 ridge 115 Prefabrication 414 Preformed drip edge 258 Preformed pans 265-266 Pressure-cleaning 387 Pressure-treated lumber 202 Pressure-treated wood shingles 160 Prices, labor unit 414 Production rates 411-412 maximizing 420, 422-424 required 413 Profit 415 Protection board built-up roofs 296 waterproofing 373-375, 377-378	Redwood 270 Redwood shingles 160 Reglet 341 Reinforced mineral fillers 309 Reinforced polyester sheets 308 . 335 Rejointed shingles 186 Rejuvenation 329 Relative humidity 29 Relative humidity 29 Repairing asphalt shingles 384-385 built-up roof 329-330 shakes 385 slates 386 splits 390 valleys 383 wood shingles 385 Re-roofing 394-402
Nosing 40 Number of eaves units 111 Number of slates required 250	Periphery 8 Perlite board 298, 313, 354, 360 Phasing, built-up roof 310 Phenol formaldehyde insulation 339 Pier-and-beam foundation 364 Pine shingles 160 Pipe 372 perforated 372 Pipe flashing 318-319 Pipe penetrations 300, 369 Pitch 11, 77, 236 pan 319-320 starter 289 Pitch bitumen 292, 297 10, 333, 342, 355 Pits in shingles 388 Plan area 7, 19 Plan length 21 Planks, precast 297	Precut shingle . 166-167 Prefabricated units apex tile	Redwood 270 Redwood shingles 160 Reglet 341 Reinforced mineral fillers 309 Reinforced polyester sheets 308 335 Rejointed shingles 186 Rejuvenation 329 Relative humidity 29 Relief vents 295, 298, 319 Repairing asphalt shingles 384-385 built-up roof 329-330 shakes 385 slates 386 splits 390 valleys 383 wood shingles 385
Nosing 40 Number of eaves units 111 Number of slates required 250	Periphery 8 Perlite board 298, 313, 354, 360 Phasing, built-up roof 310 Phenol formaldehyde insulation 339 Pier-and-beam foundation 364 Pine shingles 160 Pipe 372 perforated 372 Pipe flashing 318-319 Pipe penetrations 300, 369 Pitch 11, 77, 236 pan 319-320 starter 289 Pitch bitumen 292, 297 . 10, 333, 342, 355 Pits in shingles 388 Plan area 7, 19 Plan length 21 Planks, precast 297 Plaster bond paint 378	Precut shingle 166-167 Prefabricated units apex tile 212 hip 115 ridge 115 Prefabrication 414 Preformed drip edge 258 Preformed pans ↓ 265-266 Pressure-cleaning 387 Pressure-treated lumber 202 Pressure-treated wood shingles 160 Prices, labor unit 414 Production rates 411-412 maximizing 420, 422-424 required 413 Profit 415 Protection board built-up roofs 296 waterproofing 373-375, 377-378 Protective gear 424	Redwood 270 Redwood shingles 160 Reglet 341 Reinforced mineral fillers 309 Reinforced polyester sheets 308 - 335 Rejointed shingles 186 Rejuvenation 329 Relative humidity 29 Relative humidity 29 Repairing 384-385 built-up roof 329-330 shakes 385 slates 386 splits 390 valleys 383 wood shingles 385 Re-roofing 394-402 asphalt shingles 394-399
Nosing	Periphery 8 Perlite board 298, 313, 354, 360 Phasing, built-up roof 310 Phenol formaldehyde insulation 339 Pier-and-beam foundation 364 Pine shingles 160 Pipe 372 perforated 372 Pipe flashing 318-319 Pipe penetrations 300, 369 Pitch 11, 77, 236 pan 319-320 starter 289 Pitch bitumen 292, 297 10, 333, 342, 355 Pits in shingles 388 Plan area 7, 19 Plan length 21 Planks, precast 297 Plaster bond paint 378 Plaster lath 238, 241	Precut shingle 166-167 Prefabricated units apex tile 212 hip 115 ridge 115 Prefabrication 414 Preformed drip edge 258 Preformed pans↓ 265-266 Pressure-cleaning 387 Pressure-treated lumber 202 Pressure-treated wood shingles 160 Prices, labor unit 414 Production rates 411-412 maximizing 420, 422-424 required 413 Profit 415 Protection board built-up roofs 296 waterproofing 373-375, 377-378 Protective gear 424 Protractor 12	Redwood 270 Redwood shingles 160 Reglet 341 Reinforced mineral fillers 309 Reinforced polyester sheets 308 - 335 Rejointed shingles 186 Rejuvenation 329 Relative humidity 29 Releief vents 295, 298, 319 Repairing asphalt shingles 384-385 built-up roof 329-330 shakes 385 slates 386 splits 390 valleys 383 wood shingles 385 Re-roofing 394-402 asphalt shingles 394-399 built-up roof 308
Nosing 40	Periphery 8 Perlite board 298, 313, 354, 360 Phasing, built-up roof 310 Phenol formaldehyde insulation 339 Pier-and-beam foundation 364 Pine shingles 160 Pipe 372 perforated 372 Pipe flashing 318-319 Pipe penetrations 300, 369 Pitch 11, 77, 236 pan 319-320 starter 289 Pitch bitumen 292, 297 . 10, 333, 342, 355 Pits in shingles 388 Plan area 7, 19 Plan length 21 Planks, precast 297 Plaster bond paint 378	Precut shingle 166-167 Prefabricated units apex tile 212 hip 115 ridge 115 Prefabrication 414 Preformed drip edge 258 Preformed pans↓ 265-266 Pressure-cleaning 387 Pressure-treated lumber 202 Pressure-treated wood shingles 160 Prices, labor unit 414 Production rates 411-412 maximizing 420, 422-424 required 413 Profit 415 Protection board built-up roofs 296 waterproofing 373-375, 377-378 Protective gear 424 Protractor 12 Published hourly wages 414	Redwood 270 Redwood shingles 160 Reglet 341 Reinforced mineral fillers 309 Reinforced polyester sheets 308 335 Rejointed shingles 186 Rejuvenation 329 Relative humidity 29 Relief vents 295, 298, 319 Repairing asphalt shingles 384-385 built-up roof 329-330 shakes 385 slates 386 splits 390 valleys 383 wood shingles 385 Re-roofing 394-402 asphalt shingles 394-399 built-up roof 308 estimating 401-402
Nosing 40	Periphery 8 Perlite board 298, 313, 354, 360 Phasing, built-up roof 310 Phenol formaldehyde insulation 339 Pier-and-beam foundation 364 Pine shingles 160 Pipe 372 perforated 372 Pipe flashing 318-319 Pipe penetrations 300, 369 Pitch 11, 77, 236 pan 319-320 starter 289 Pitch bitumen 292, 297 10, 333, 342, 355 Pits in shingles 388 Plan area 7, 19 Plan length 21 Plaster bond paint 378 Plaster binders 36	Precut shingle 166-167 Prefabricated units apex tile 212 hip 115 ridge 115 Prefabrication 414 Preformed drip edge 258 Preformed pans 265-266 Pressure-cleaning 387 Pressure-treated lumber 202 Pressure-treated wood shingles 160 Prices, labor unit 414 Production rates 411-412 maximizing 420, 422-424 required 413 Profit 415 Protection board built-up roofs 296 waterproofing 373-375, 377-378 Protective gear 424 Protractor 12 Published hourly wages 414 Published labor unit prices 414	Redwood 270 Redwood shingles 160 Reglet 341 Reinforced mineral fillers 309 Reinforced polyester sheets 308 335 Rejointed shingles 186 Rejuvenation 329 Relative humidity 29 Relief vents 295, 298, 319 Repairing asphalt shingles 384-385 built-up roof 329-330 shakes 385 slates 386 splits 390 valleys 383 wood shingles 385 Re-roofing 394-402 asphalt shingles 394-399 built-up roof 308 estimating 401-402 metal roofing 400
Nosing 40	Periphery 8 Perlite board 298, 313, 354, 360 Phasing, built-up roof 310 Phenol formaldehyde insulation 339 Pier-and-beam foundation 364 Pine shingles 160 Pipe 372 perforated 372 perforated 372 Pipe flashing 318-319 Pipe penetrations 300, 369 Pitch 11, 77, 236 pan 319-320 starter 289 Pitch bitumen 292, 297 10, 333, 342, 355 Pits in shingles 388 Plan area 7, 19 Plan length 21 Planks, precast 297 Plaster bond paint 378 Plastic binders 36 Plastic binders 36 Plastic corrugated sheets 275	Precut shingle 166-167 Prefabricated units apex tile 212 hip 115 ridge 115 Prefabrication 414 Preformed drip edge 258 Preformed pans↓ 265-266 Pressure-cleaning 387 Pressure-treated lumber 202 Pressure-treated wood shingles 160 Prices, labor unit 414 Production rates 411-412 maximizing 420, 422-424 required 413 Profit 415 Protection board built-up roofs 296 waterproofing 373-375, 377-378 Protective gear 424 Protractor 12 Published hourly wages 414	Redwood 270 Redwood shingles 160 Reglet 341 Reinforced mineral fillers 309 Reinforced polyester sheets 308 335 Rejointed shingles 186 Rejuvenation 329 Relative humidity 29 Relief vents 295, 298, 319 Repairing asphalt shingles 384-385 built-up roof 329-330 shakes 385 slates 386 splits 390 valleys 383 wood shingles 385 Re-roofing 394-402 asphalt shingles 394-399 built-up roof 308 estimating 401-402 metal roofing 400
Nosing 40	Periphery 8 Perlite board 298, 313, 354, 360 Phasing, built-up roof 310 Phenol formaldehyde insulation 364 Pier-and-beam foundation 364 Pine shingles 160 Pipe 372 perforated 372 Pipe flashing 318-319 Pipe penetrations 300, 369 Pitch 11, 77, 236 pan 319-320 starter 289 Pitch bitumen 292, 297 . 10, 333, 342, 355 Pits in shingles 388 Plan area 7, 19 Plan length 21 Planks, precast 297 Plaster bond paint 378 Plastic binders 36 Plastic binders 36 Plastic films 343, 362, 376-377	Precut shingle . 166-167 Prefabricated units apex tile	Redwood 270 Redwood shingles 160 Reglet 341 Reinforced mineral fillers 309 Reinforced polyester sheets 308 . 335 Rejointed shingles 186 Rejuvenation 329 Relative humidity 29 Relaif vents 295, 298, 319 Repairing 384-385 built-up roof 329-330 shakes 385 slates 386 splits 390 valleys 383 wood shingles 385 Re-roofing 394-402 asphalt shingles 394-399 built-up roof 308 estimating 401-402 metal roofing 400 roll roofing 400
Nosing	Periphery 8 Perlite board 298, 313, 354, 360 Phasing, built-up roof 310 Phenol formaldehyde insulation 339 Pier-and-beam foundation 364 Pine shingles 160 Pipe 372 perforated 372 pipe flashing 318-319 Pipe penetrations 300, 369 Pitch 11, 77, 236 pan 319-320 starter 289 Pitch bitumen 292, 297 10, 333, 342, 355 Pits in shingles 388 Plan area 7, 19 Planlength 21 Planks, precast 297 Plaster bond paint 378 Plastic corrugated sheets 275 Plastic corrugated sheets 275 Plastic films 343, 362, 376-377 Plastic foam insulation 354	Precut shingle 166-167 Prefabricated units apex tile 212 hip 115 ridge 115 Prefabrication 414 Preformed drip edge 258 Preformed pans 265-266 Pressure-cleaning 387 Pressure-treated lumber 202 Pressure-treated wood shingles 160 Prices, labor unit 414 Production rates 411-412 maximizing 420, 422-424 required 413 Profit 415 Protection board built-up roofs 296 waterproofing 373-375, 377-378 Protective gear 424 Protractor 12 Published hourly wages 414 Published labor unit prices 414 Purified iron particles 379 Purlins 25, 174, 256-259, 274	Redwood 270 Redwood shingles 160 Reglet 341 Reinforced mineral fillers 309 Reinforced polyester sheets 308 335 Rejointed shingles 186 Rejuvenation 329 Relative humidity 29 Relief vents 295, 298, 319 Repairing 384-385 built-up roof 329-330 shakes 385 slates 386 splits 390 valleys 383 Re-roofing 394-402 asphalt shingles 394-399 built-up roof 308 estimating 401-402 metal roofing 400 roll roofing 400 slate roofing 400-401
Nosing 40	Periphery 8 Perlite board 298, 313, 354, 360 Phasing, built-up roof 310 Phenol formaldehyde insulation 339 Pier-and-beam foundation 364 Pine shingles 160 Pipe 372 perforated 372 perforated 372 Pipe flashing 318-319 Pipe penetrations 300, 369 Pitch 11, 77, 236 pan 319-320 starter 289 Pitch bitumen 292, 297 10, 333, 342, 355 Pits in shingles 388 Plan area 7, 19 Plan length 21 Planks, precast 297 Plaster bond paint 378 Plastic binders 36 Plastic binders 36 Plastic films 343, 362, 376-377 Plastic foam insulation 354 Plastic-bitumen composites 344	Precut shingle . 166-167 Prefabricated units apex tile	Redwood 270 Redwood shingles 160 Reglet 341 Reinforced mineral fillers 309 Reinforced polyester sheets 308 . 335 Rejointed shingles 186 Rejuvenation 329 Relative humidity 29 Relative humidity 29 Repairing 384-385 built-up roof 329-330 shakes 385 slates 386 splits 390 valleys 383 wood shingles 385 Re-roofing 394-402 asphalt shingles 394-399 built-up roof 308 estimating 401-402 metal roofing 400 roll roofing 400 slate roofing 400 tile roofing 401
Nosing 40 Number of eaves units 111 Number of slates required 250	Periphery 8 Perlite board 298, 313, 354, 360 Phasing, built-up roof 310 Phenol formaldehyde insulation 339 Pier-and-beam foundation 364 Pine shingles 160 Pipe 372 perforated 372 pipe flashing 318-319 Pipe penetrations 300, 369 Pitch 11, 77, 236 pan 319-320 starter 289 Pitch bitumen 292, 297 10, 333, 342, 355 Pits in shingles 388 Plan area 7, 19 Planlength 21 Planks, precast 297 Plaster bond paint 378 Plastic corrugated sheets 275 Plastic corrugated sheets 275 Plastic films 343, 362, 376-377 Plastic foam insulation 354	Precut shingle 166-167 Prefabricated units apex tile 212 hip 115 ridge 115 Prefabrication 414 Preformed drip edge 258 Preformed pans 265-266 Pressure-cleaning 387 Pressure-treated lumber 202 Pressure-treated wood shingles 160 Prices, labor unit 414 Production rates 411-412 maximizing 420, 422-424 required 413 Profit 415 Protection board built-up roofs 296 waterproofing 373-375, 377-378 Protective gear 424 Protractor 12 Published hourly wages 414 Published labor unit prices 414 Purified iron particles 379 Purlins 25, 174, 256-259, 274	Redwood 270 Redwood shingles 160 Reglet 341 Reinforced mineral fillers 309 Reinforced polyester sheets 308 335 Rejointed shingles 186 Rejuvenation 329 Relative humidity 29 Releief vents 295, 298, 319 Repairing 384-385 suilt-up roof 329-330 shakes 385 slates 386 splits 390 valleys 383 wood shingles 385 Re-roofing 394-402 asphalt shingles 394-399 built-up roof 308 estimating 401-402 metal roofing 400 roll wood shingles & shakes
Nosing	Periphery 8 Perlite board 298, 313, 354, 360 Phasing, built-up roof 310 Phenol formaldehyde insulation 339 Pier-and-beam foundation 364 Pine shingles 160 Pipe 372 perforated 372 perforated 372 Pipe flashing 318-319 Pipe penetrations 300, 369 Pitch 11, 77, 236 pan 319-320 starter 289 Pitch bitumen 292, 297 10, 333, 342, 355 Pits in shingles 388 Plan area 7, 19 Plan length 21 Planks, precast 297 Plaster bond paint 378 Plastic binders 36 Plastic binders 36 Plastic foam insulation 354 Plastic-bitumen composites 344 Plasticizers 314	Precut shingle 166-167 Prefabricated units apex tile 212 hip 115 ridge 115 Prefabrication 414 Preformed drip edge 258 Preformed pans↓ 265-266 Pressure-cleaning 387 Pressure-treated lumber 202 Pressure-treated wood shingles 160 Prices, labor unit 414 Production rates 411-412 maximizing 420, 422-424 required 413 Profit 415 Protection board built-up roofs 296 waterproofing 373-375, 377-378 Protective gear 424 Protractor 12 Published hourly wages 414 Published labor unit prices 414 Purlins 25, 174, 256-259, 274 PVC flashing 317	Redwood 270 Redwood shingles 160 Reglet 341 Reinforced mineral fillers 309 Reinforced polyester sheets 308 335 Rejointed shingles 186 Rejuvenation 329 Relative humidity 29 Relief vents 295, 298, 319 Repairing 384-385 built-up roof 329-330 shakes 385 slates 386 splits 390 valleys 383 Re-roofing 394-402 asphalt shingles 394-399 built-up roof 308 estimating 401-402 metal roofing 400 roll roofing 400 slate roofing 400-401
Nosing	Periphery 8 Perlite board 298, 313, 354, 360 Phasing, built-up roof 310 Phenol formaldehyde insulation 339 Pier-and-beam foundation 364 Pine shingles 160 Pipe 372 perforated 372 Pipe flashing 318-319 Pipe penetrations 300, 369 Pitch 11, 77, 236 pan 319-320 starter 289 Pitch bitumen 292, 297 10, 333, 342, 355 Pits in shingles 388 Plan area 7, 19 Plan length 21 Plaster bond paint 378 Plaster lath 238, 241 Plastic binders 36 Plastic films 343, 362, 376-377 Plastic foom insulation 354 Plastic-bitumen composites 344 Plastic, bright 270	Precut shingle 166-167 Prefabricated units apex tile 212 hip 115 ridge 115 Prefabrication 414 Preformed drip edge 258 Preformed pans 265-266 Pressure-cleaning 387 Pressure-treated lumber 202 Pressure-treated wood shingles 160 Prices, labor unit 414 Production rates 411-412 maximizing 420, 422-424 required 413 Profit 415 Protection board built-up roofs 296 waterproofing 373-375, 377-378 Protective gear 424 Protractor 12 Published hourly wages 414 Published labor unit prices 414 Purified iron particles 379 Purlins 25, 174, 256-259, 274	Redwood 270 Redwood shingles 160 Reglet 341 Reinforced mineral fillers 309 Reinforced polyester sheets 308 335 Rejointed shingles 186 Rejuvenation 329 Relative humidity 29 Relief vents 295, 298, 319 Repairing asphalt shingles 384-385 built-up roof 329-330 shakes 385 slates 386 splits 390 valleys 383 wood shingles 385 Re-roofing 394-402 asphalt shingles 394-399 built-up roof 308 estimating 401-402 metal roofing 400 roll roofing 400 roll roofing 400 slate roofing 401 wood shingles & shakes 400 Resaturant 306, 329
Nosing	Periphery 8 Perlite board 298, 313, 354, 360 Phasing, built-up roof 310 Phenol formaldehyde insulation 336 Pier-and-beam foundation 364 Pine shingles 160 Pipe 372 perforated 372 Pipe flashing 318-319 Pipe penetrations 300, 369 Pitch 11, 77, 236 pan 319-320 starter 289 Pitch bitumen 292, 297 10, 333, 342, 355 Pits in shingles 388 Plan area 7, 19 Plan length 21 Planks, precast 297 Plaster bond paint 378 Plaster lath 238, 241 Plastic binders 36 Plastic films 343, 362, 376-377 Plastic foam insulation 354 Plasticizers 344 Plastic pitumen composites 344 Plate, bright 270 Plenum 299	Precut shingle . 166-167 Prefabricated units	Redwood 270 Redwood shingles 160 Reglet 341 Reinforced mineral fillers 309 Reinforced polyester sheets 308 335 Rejointed shingles 186 Rejuvenation 329 Relative humidity 29 Relief vents 295, 298, 319 Repairing 384-385 built-up roof 329-330 shakes 385 slates 386 splits 390 valleys 383 wood shingles 385 Re-roofing 394-402 asphalt shingles 394-399 built-up roof 308 estimating 401-402 metal roofing 400 roll roofing 400 slate roofing 400 value roofing 401 wood shingles & shakes 400 Resaturant 306, 329 Resawn shakes 162-163, 175
Nosing	Periphery 8 Perlite board 298, 313, 354, 360 Phasing, built-up roof 310 Phenol formaldehyde insulation 339 Pier-and-beam foundation 364 Pine shingles 160 Pipe 372 perforated 372 pipe flashing 318-319 Pipe penetrations 300, 369 Pitch 11, 77, 236 pan 319-320 starter 289 Pitch bitumen 292, 297 10, 333, 342, 355 Pits in shingles 388 Plan area 7, 19 Plan length 21 Planks, precast 297 Plaster bond paint 378 Plastic corrugated sheets 275 Plastic films 343, 362, 376-377 Plastic foam insulation 354 Plastic-bitumen composites 344 Plastic-bitumen composites 344 Plate, bright 270 Plenum 299 Ply sheets	Precut shingle . 166-167 Prefabricated units	Redwood 270 Redwood shingles 160 Reglet 341 Reinforced mineral fillers 309 Reinforced polyester sheets 308 335 Rejointed shingles 186 Rejuvenation 329 Relative humidity 29 Relief vents 295, 298, 319 Repairing 384-385 built-up roof 329-330 shakes 385 slates 386 splits 390 valleys 383 wood shingles 385 Re-roofing 394-402 asphalt shingles 394-399 built-up roof 308 estimating 401-402 metal roofing 400 roll roofing 400 slate roofing 400 slate roofing 401 wood shingles & shakes 400 Resaturant 306, 329 Resadurant 306, 329 Residual moist
Nosing	Periphery 8 Perlite board 298, 313, 354, 360 Phasing, built-up roof 310 Phenol formaldehyde insulation 336 Pier-and-beam foundation 364 Pine shingles 160 Pipe 372 perforated 372 Pipe flashing 318-319 Pipe penetrations 300, 369 Pitch 11, 77, 236 pan 319-320 starter 289 Pitch bitumen 292, 297 10, 333, 342, 355 Pits in shingles 388 Plan area 7, 19 Plan length 21 Planks, precast 297 Plaster bond paint 378 Plaster lath 238, 241 Plastic binders 36 Plastic films 343, 362, 376-377 Plastic foam insulation 354 Plasticizers 344 Plastic pitumen composites 344 Plate, bright 270 Plenum 299	Precut shingle 166-167 Prefabricated units apex tile 212 hip 115 ridge 115 Prefabrication 414 Preformed drip edge 258 Preformed pans↓ 265-266 Pressure-cleaning 387 Pressure-treated lumber 202 Pressure-treated wood shingles 160 Prices, labor unit 414 Production rates 411-412 maximizing 420, 422-424 required 413 Profit 415 Protection board built-up roofs 296 waterproofing 373-375, 377-378 Protective gear 424 Protractor 12 Published hourly wages 414 Published labor unit prices 414 Purlins 25, 174, 256-259, 274 PVC flashing 317	Redwood 270 Redwood shingles 160 Reglet 341 Reinforced mineral fillers 309 Reinforced polyester sheets 308 335 Rejointed shingles 186 Rejuvenation 329 Relative humidity 29 Relaif vents 295, 298, 319 Repairing 384-385 built-up roof 329-330 shakes 385 slates 386 splits 390 valleys 383 wood shingles 385 Re-roofing 394-402 asphalt shingles 394-399 built-up roof 308 estimating 401-402 metal roofing 400 roll roofing 400 slate roofing 401 wood shingles & shakes 400 Resaturant 306, 329 Resawn shakes 162-163, 175 Residual moisture 333 Res
Nosing	Periphery 8 Perlite board 298, 313, 354, 360 Phasing, built-up roof 310 Phenol formaldehyde insulation 339 Pier-and-beam foundation 364 Pine shingles 160 Pipe 5 bituminous fiber 372 perforated 372 pipe flashing 318-319 Pipe penetrations 300, 369 Pitch 11, 77, 236 pan 319-320 starter 289 Pitch bitumen 292, 297 10, 333, 342, 355 Pits in shingles 388 Plan area 7, 19 Plan length 21 Planks, precast 297 Plaster bond paint 378 Plastic corrugated sheets 275 Plastic films 343, 362, 376-377 Plastic foam insulation 354 Plastic-bitumen composites 344 Plate, bright 270 Ply sheets 36-37 Plywood <td>Precut shingle 166-167 Prefabricated units apex tile 212 hip 115 ridge 115 Prefabrication 414 Preformed drip edge 258 Preformed pans↓ 265-266 Pressure-cleaning 387 Pressure-treated lumber 202 Pressure-treated wood shingles 160 Prices, labor unit 414 Production rates 411-412 maximizing 420, 422-424 required 413 Profit 415 Protection board built-up roofs 296 waterproofing 373-375, 377-378 Protective gear 424 Protractor 12 Published hourly wages 414 Purlins 25, 174, 256-259, 274 PVC flashing 317 Quartz carbide sealer 379</td> <td>Redwood 270 Redwood shingles 160 Reglet 341 Reinforced mineral fillers 309 Reinforced polyester sheets 308 335 Rejointed shingles 186 Rejuvenation 329 Relative humidity 29 Relief vents 295, 298, 319 Repairing 384-385 built-up roof 329-330 shakes 385 slates 386 splits 390 valleys 383 wood shingles 385 Re-roofing 394-402 asphalt shingles 394-399 built-up roof 308 estimating 401-402 metal roofing 400 roll roofing 400 slate roofing 400 slate roofing 401 wood shingles & shakes 400 Resaturant 306, 329 Resadurant 306, 329 Residual moist</td>	Precut shingle 166-167 Prefabricated units apex tile 212 hip 115 ridge 115 Prefabrication 414 Preformed drip edge 258 Preformed pans↓ 265-266 Pressure-cleaning 387 Pressure-treated lumber 202 Pressure-treated wood shingles 160 Prices, labor unit 414 Production rates 411-412 maximizing 420, 422-424 required 413 Profit 415 Protection board built-up roofs 296 waterproofing 373-375, 377-378 Protective gear 424 Protractor 12 Published hourly wages 414 Purlins 25, 174, 256-259, 274 PVC flashing 317 Quartz carbide sealer 379	Redwood 270 Redwood shingles 160 Reglet 341 Reinforced mineral fillers 309 Reinforced polyester sheets 308 335 Rejointed shingles 186 Rejuvenation 329 Relative humidity 29 Relief vents 295, 298, 319 Repairing 384-385 built-up roof 329-330 shakes 385 slates 386 splits 390 valleys 383 wood shingles 385 Re-roofing 394-402 asphalt shingles 394-399 built-up roof 308 estimating 401-402 metal roofing 400 roll roofing 400 slate roofing 400 slate roofing 401 wood shingles & shakes 400 Resaturant 306, 329 Resadurant 306, 329 Residual moist
Nosing	Periphery 8 Perlite board 298, 313, 354, 360 Phasing, built-up roof 310 Phenol formaldehyde insulation 339 Pier-and-beam foundation 364 Pine shingles 160 Pipe 372 perforated 372 perforated 372 Pipe flashing 318-319 Pipe penetrations 300, 369 Pitch 11, 77, 236 pan 319-320 starter 289 Pitch bitumen 292, 297 . 10, 333, 342, 355 Pits in shingles 388 Plan length 21 Planks, precast 297 Plaster bond paint 378 Plaster bond paint 378 Plastic binders 36 Plastic foam insulation 354 Plastic foam insulation 354 Plastic foam insulation 354 Plate, bright 270 Plenum 299 Ply sheets 36-	Precut shingle 166-167 Prefabricated units apex tile 212 hip 115 ridge 115 Prefabrication 414 Preformed drip edge 258 Preformed pans↓ 265-266 Pressure-cleaning 387 Pressure-treated lumber 202 Pressure-treated wood shingles 160 Prices, labor unit 414 Production rates 411-412 maximizing 420, 422-424 required 413 Profit 415 Protection board built-up roofs 296 waterproofing 373-375, 377-378 Protective gear 424 Protractor 12 Published hourly wages 414 Purlins 25, 174, 256-259, 274 PVC flashing 317 Quartz carbide sealer 379	Redwood 270 Redwood shingles 160 Reglet 341 Reinforced mineral fillers 309 Reinforced polyester sheets 308 335 Rejointed shingles 186 Rejuvenation 329 Relative humidity 29 Relative humidity 29 Repairing 384-385 built-up roof 329-330 shakes 385 slates 386 splits 390 valleys 383 wood shingles 385 Re-roofing 394-402 asphalt shingles 394-399 built-up roof 308 estimating 401-402 metal roofing 400 roll roofing 400 slate roofing 400 slate roofing 401 wood shingles & shakes 400 Resawn shakes 162-163, 175 Residual moisture 333 Residual mo
Nosing	Periphery 8 Perlite board 298, 313, 354, 360 Phasing, built-up roof 310 Phenol formaldehyde insulation 339 Pier-and-beam foundation 364 Pine shingles	Precut shingle . 166-167 Prefabricated units	Redwood 270 Redwood shingles 160 Reglet 341 Reinforced mineral fillers 309 Reinforced polyester sheets 308
Nosing	Periphery 8 Perlite board 298, 313, 354, 360 Phasing, built-up roof 310 Phenol formaldehyde insulation 336 Pier-and-beam foundation 364 Pine shingles 160 Pipe 372 perforated 372 Pipe flashing 318-319 Pipe penetrations 300, 369 Pitch 11, 77, 236 pan 319-320 starter 289 Pitch bitumen 292, 297 10, 333, 342, 355 Pits in shingles 388 Plan area 7, 19 Plan length 21 Planks, precast 297 Plaster bond paint 378 Plaster lath 238, 241 Plastic binders 36 Plastic films 343, 362, 376-377 Plastic foam insulation 354 Plastic-bitumen composites 344 Plate, bright 270 Plenum 299 Ply sheets 36-37	Precut shingle 166-167 Prefabricated units apex tile 212 hip 115 ridge 115 Prefabrication 414 Preformed drip edge 258 Preformed pans↓ 265-266 Pressure-treated lumber 202 Pressure-treated wood shingles 160 Prices, labor unit 414 Production rates 411-412 maximizing 420, 422-424 required 413 Profit 415 Protection board built-up roofs 296 waterproofing 373-375, 377-378 Protective gear 424 Protractor 12 Published hourly wages 414 Published labor unit prices 414 Purlins 25, 174, 256-259, 274 PVC flashing 317 Quartz carbide sealer 379	Redwood 270 Redwood shingles 160 Reglet 341 Reinforced mineral fillers 309 Reinforced polyester sheets 308
Nosing	Periphery 8 Perlite board 298, 313, 354, 360 Phasing, built-up roof 310 Phenol formaldehyde insulation 364 Pier-and-beam foundation 364 Pine shingles 160 Pipe 372 perforated 372 perforated 372 Pipe flashing 318-319 Pipe penetrations 300, 369 Pitch 11, 77, 236 pan 319-320 starter 289 Pitch bitumen 292, 297 10, 333, 342, 355 Pits in shingles 388 Plan area 7, 19 Plan length 21 Planks, precast 297 Plaster bond paint 378 Plastic binders 36 Plastic films 343, 362, 376-377 Plastic foam insulation 354 Plasticizers 314 Plasticizers 314 Plasticizers 314 Plasticizers 314	Precut shingle 166-167 Prefabricated units apex tile 212 hip 115 ridge 115 Prefabrication 414 Preformed drip edge 258 Preformed pans 265-266 Pressure-cleaning 387 Pressure-treated lumber 202 Pressure-treated wood shingles 160 Prices, labor unit 414 Production rates 411-412 maximizing 420, 422-424 required 413 Profit 415 Protection board built-up roofs 296 waterproofing 373-375, 377-378 Protective gear 424 Protractor 12 Published hourly wages 414 Published labor unit prices 414 Purified iron particles 379 Purlins 25, 174, 256-259, 274 PVC flashing 317 Quartz carbide sealer 379 Quartz carbide sealer 349-362	Redwood 270 Redwood shingles 160 Reglet 341 Reinforced mineral fillers 309 Reinforced polyester sheets 308 335 Rejointed shingles 186 Rejuvenation 329 Relative humidity 29 Relief vents 295, 298, 319 Repairing asphalt shingles 384-385 built-up roof 329-330 shakes 385 slates 386 splits 390 valleys 383 wood shingles 385 Re-roofing 394-402 asphalt shingles 394-399 built-up roof 308 estimating 401-402 metal roofing 400 roll roofing 400 vollete roofing 400 wood shingles & shakes 400 Resawn shakes 162-163, 175 Residual moisture 333 Resin, epoxy 410
Nosing	Periphery 8 Perlite board 298, 313, 354, 360 Phasing, built-up roof 310 Phenol formaldehyde insulation 336 Pier-and-beam foundation 364 Pine shingles 160 Pipe 372 perforated 372 Pipe flashing 318-319 Pipe penetrations 300, 369 Pitch 11, 77, 236 pan 319-320 starter 289 Pitch bitumen 292, 297 10, 333, 342, 355 Pits in shingles 388 Plan area 7, 19 Plan length 21 Planks, precast 297 Plaster bond paint 378 Plaster lath 238, 241 Plastic binders 36 Plastic films 343, 362, 376-377 Plastic foam insulation 354 Plastic-bitumen composites 344 Plate, bright 270 Plenum 299 Ply sheets 36-37	Precut shingle 166-167 Prefabricated units apex tile 212 hip 115 ridge 115 Prefabrication 414 Preformed drip edge 258 Preformed pans 265-266 Pressure-cleaning 387 Pressure-treated lumber 202 Pressure-treated wood shingles 160 Prices, labor unit 414 Production rates 411-412 maximizing 420, 422-424 required 413 Profit 415 Protection board built-up roofs 296 waterproofing 373-375, 377-378 Protective gear 424 Protractor 12 Published hourly wages 414 Purlished iabor unit prices 414 Purified iron particles 379 Purlins 25, 174, 256-259, 274 PVC flashing 317 Quartz carbide sealer 379 R R Roalled, insulation <td>Redwood 270 Redwood shingles 160 Reglet 341 Reinforced mineral fillers 309 Reinforced polyester sheets 308 335 Rejointed shingles 186 Rejuvenation 329 Relative humidity 29 Relief vents 295, 298, 319 Repairing asphalt shingles 384-385 built-up roof 329-330 shakes 385 slates 386 splits 390 valleys 383 wood shingles 385 Re-roofing 394-402 asphalt shingles 394-399 built-up roof 308 estimating 401-402 metal roofing 400 roll roofing 400 roll roofing 400 slate roofing 400-401 tile roofing 401 wood shingles & shakes 400 Resaturant 306, 329</td>	Redwood 270 Redwood shingles 160 Reglet 341 Reinforced mineral fillers 309 Reinforced polyester sheets 308 335 Rejointed shingles 186 Rejuvenation 329 Relative humidity 29 Relief vents 295, 298, 319 Repairing asphalt shingles 384-385 built-up roof 329-330 shakes 385 slates 386 splits 390 valleys 383 wood shingles 385 Re-roofing 394-402 asphalt shingles 394-399 built-up roof 308 estimating 401-402 metal roofing 400 roll roofing 400 roll roofing 400 slate roofing 400-401 tile roofing 401 wood shingles & shakes 400 Resaturant 306, 329
Nosing	Periphery 8 Perlite board 298, 313, 354, 360 Phasing, built-up roof 310 Phenol formaldehyde insulation 364 Pier-and-beam foundation 364 Pine shingles 160 Pipe 372 perforated 372 perforated 372 Pipe flashing 318-319 Pipe penetrations 300, 369 Pitch 11, 77, 236 pan 319-320 starter 289 Pitch bitumen 292, 297 10, 333, 342, 355 Pits in shingles 388 Plan area 7, 19 Plan length 21 Planks, precast 297 Plaster bond paint 378 Plastic binders 36 Plastic films 343, 362, 376-377 Plastic foam insulation 354 Plasticizers 314 Plasticizers 314 Plasticizers 314 Plasticizers 314	Precut shingle 166-167 Prefabricated units apex tile 212 hip 115 ridge 115 Prefabrication 414 Preformed drip edge 258 Preformed pans 265-266 Pressure-cleaning 387 Pressure-treated lumber 202 Pressure-treated wood shingles 160 Prices, labor unit 414 Production rates 411-412 maximizing 420, 422-424 required 413 Profit 415 Protection board built-up roofs 296 waterproofing 373-375, 377-378 Protective gear 424 Protractor 12 Published hourly wages 414 Published labor unit prices 414 Purified iron particles 379 Purlins 25, 174, 256-259, 274 PVC flashing 317 Quartz carbide sealer 379 Quartz carbide sealer 349-362	Redwood 270 Redwood shingles 160 Reglet 341 Reinforced mineral fillers 309 Reinforced polyester sheets 308 335 Rejointed shingles 186 Rejuvenation 329 Relative humidity 29 Relief vents 295, 298, 319 Repairing asphalt shingles 384-385 built-up roof 329-330 shakes 385 slates 386 splits 390 valleys 383 wood shingles 385 Re-roofing 394-402 asphalt shingles 394-399 built-up roof 308 estimating 401-402 metal roofing 400 roll roofing 400 roll roofing 400 slate roofing 400-401 tile roofing 401 wood shingles & shakes 400 Resaturant 306, 329
Nosing	Periphery 8 Perlite board 298, 313, 354, 360 Phasing, built-up roof 310 Phenol formaldehyde insulation 339 Pier-and-beam foundation 364 Pine shingles	Precut shingle 166-167 Prefabricated units apex tile 212 hip 115 ridge 115 Prefabrication 414 Preformed drip edge 258 Preformed pans 265-266 Pressure-cleaning 387 Pressure-treated lumber 202 Pressure-treated wood shingles 160 Prices, labor unit 414 Production rates 411-412 maximizing 420, 422-424 required 413 Profit 415 Protection board built-up roofs 296 waterproofing 373-375, 377-378 Protective gear 424 Protractor 12 Published hourly wages 414 Published labor unit prices 414 Purlins 25, 174, 256-259, 274 PVC flashing 317 Quartz carbide sealer 379 R Rould the procession of the proper sear sear sear sear sear sear sear se	Redwood 270 Redwood shingles 160 Reglet 341 Reinforced mineral fillers 309 Reinforced polyester sheets 308 335 Rejointed shingles 186 Rejuvenation 329 Relative humidity 29 Relief vents 295, 298, 319 Repairing asphalt shingles 384-385 built-up roof 329-330 shakes 385 slates 386 splits 390 valleys 383 Re-roofing 394-402 asphalt shingles 394-399 built-up roof 308 estimating 401-402 metal roofing 400 slate roofing 400 slate roofing 400 slate roofing 401 wood shingles & shakes 400 Resaurant 306, 329 Resawn shakes 162-163, 175 Residual moisture 333
Nosing	Periphery 8 Perlite board 298, 313, 354, 360 Phasing, built-up roof 310 Phenol formaldehyde insulation 339 Pier-and-beam foundation 364 Pine shingles 160 Pipe 5 bituminous fiber 372 perforated 372 perforated 372 pipe 318-319 Pipe penetrations 300, 369 Pitch 11, 77, 236 pan 319-320 starter 289 Pitch bitumen 292, 297 10, 333, 342, 355 355 Pits in shingles 388 Plan area 7, 19 Plan length 21 Planks, precast 297 Plaster bond paint 378 Plastic corrugated sheets 275 Plastic films 343, 362, 376-377 Plastic foam insulation 354 Plastic foam insulation 354 Plate, bright 270 Plenum <t< td=""><td>Precut shingle 166-167 Prefabricated units apex tile 212 hip 115 ridge 115 Prefabrication 414 Preformed drip edge 258 Preformed pans 265-266 Pressure-cleaning 387 Pressure-treated lumber 202 Pressure-treated wood shingles 160 Prices, labor unit 414 Production rates 411-412 maximizing 420, 422-424 required 413 Profit 415 Protection board built-up roofs 296 waterproofing 373-375, 377-378 Protective gear 424 Protractor 12 Published hourly wages 414 Purlished iabor unit prices 414 Purified iron particles 379 Purlins 25, 174, 256-259, 274 PVC flashing 317 Quartz carbide sealer 379 R R Roalled, insulation</td></t<> <td>Redwood 270 Redwood shingles 160 Reglet 341 Reinforced mineral fillers 309 Reinforced polyester sheets 308 335 Rejointed shingles 186 Rejuvenation 329 Relative humidity 29 Relief vents 295, 298, 319 Repairing 384-385 built-up roof 329-330 shakes 385 slates 386 splits 390 valleys 383 wood shingles 385 Re-roofing 394-402 asphalt shingles 394-399 built-up roof 308 estimating 401-402 metal roofing 400 roll roofing 400 valler roofing 400 slate roofing 401 wood shingles & shakes 400 Resaturant 306, 329 Resaturant 306, 329 Residual mois</td>	Precut shingle 166-167 Prefabricated units apex tile 212 hip 115 ridge 115 Prefabrication 414 Preformed drip edge 258 Preformed pans 265-266 Pressure-cleaning 387 Pressure-treated lumber 202 Pressure-treated wood shingles 160 Prices, labor unit 414 Production rates 411-412 maximizing 420, 422-424 required 413 Profit 415 Protection board built-up roofs 296 waterproofing 373-375, 377-378 Protective gear 424 Protractor 12 Published hourly wages 414 Purlished iabor unit prices 414 Purified iron particles 379 Purlins 25, 174, 256-259, 274 PVC flashing 317 Quartz carbide sealer 379 R R Roalled, insulation	Redwood 270 Redwood shingles 160 Reglet 341 Reinforced mineral fillers 309 Reinforced polyester sheets 308 335 Rejointed shingles 186 Rejuvenation 329 Relative humidity 29 Relief vents 295, 298, 319 Repairing 384-385 built-up roof 329-330 shakes 385 slates 386 splits 390 valleys 383 wood shingles 385 Re-roofing 394-402 asphalt shingles 394-399 built-up roof 308 estimating 401-402 metal roofing 400 roll roofing 400 valler roofing 400 slate roofing 401 wood shingles & shakes 400 Resaturant 306, 329 Resaturant 306, 329 Residual mois

Ridge caps, metal roofing . 259-260	Roof insulation 358-360	Salvaged shingles 115	plywood 27-29
0 1,	built-up roofs 292, 298-301	Saturant	skip 29
Ridge covers			
metal roofing 269	309-311, 315, 321	Scaffolding 425	solid 24-32, 76, 134
roll roofing 136-137	elastomeric 337-338	Scheduling 423	170-171, 200, 274, 400
	340, 342-343		spaced 29-31, 39
139-140, 142		Schmid lap 274	
Ridge flashing 170, 210	wood shingles & shakes . 172-174	Scoria 307	57, 164-165, 172, 400
Ridge rafter 13	Roof juncture 192	Scrap lumber 26	support
		Screen 409	waferboard 29
Ridge roll 92	Roof load 27, 32		
Ridge saddle 213	Roof maintenance 381, 386-388	Screened vent 402, 405, 406	Sheet lead 286
Ridge seam 260	Roof overhang 21, 23, 30, 63	Seal cap 382	Sheet metal 235
Ridge shingles 382	Roof penetrations	Sealant	cold-rolled 235
Ridge slates 233	asphalt shingles 89	epoxy 366	galvanized 270-271
Ridge tiles 202-203, 212, 217, 226	built-up roofs 309, 315, 318	foam 370	hot-rolled 235
Ridge units	elastomeric 340	neoprene	Sheet metal copper 287
asphalt shingles 92-95	roofing repair 383-384, 389	Sealant tape	Sheet metal gauge 255
109, 111, 115	underlayment 49-50	Sealed underlayment system 46-48	Sheets
estimating quantities 114-115	Roof perimeter 8-9, 17, 339-340	202, 208, 217-220	plastic corrugated 275
roll roofing 145	Roof periphery 8	Sealers	reinforced polyester 308, 335
roof area	Roof pitch 11-12	organosilene 379	V-beam
underlayment	Roof relief vent 295	quartz carbide 379	Shingle
wood shingles & shakes . 169-170	Roof rise 11-12	Seam solvent 343	nails 106
	Roof run 11-12	Seams, metal roofing 263-268	patterning 87
178			
Ridge vents 260, 269, 403	Roof sectioning 20	batten 266-267, 281-282, 284	tabs 78
Rigid fiberboard 313	Roof slope	brazed	Shingle patterns
	area	cleats 265-266, 268	asphalt 82-84
Rigid insulation 354			aspilait 02-04
built-up roofs 296	asphalt shingles 76-77	cross	Dutch weave 185
elastomeric roofing 334, 337, 346	measuring 6, 10-13, 15	flat . 264-265, 271-273, 280-282	gauged 185
roofing repair 398	minimum 31, 38-39	integral standing 269	Shingle siding 187-189, 194, 288
wood shingles & shakes . 173-174	roll roofing 140	job-fabricated 263-272	Shingle undercoursing 185, 188
Rise, roof 11-12	underlayment 38-40, 46, 52-53	lock 247, 269	Shingles
		-ivated 262 264	Certi-guard 159
Rock wool insulation 349, 352, 361	varying 64	riveted 263-264	
Roll roofing 131-157	Roof-slope factors 15, 17, 428	soldered 263-265, 268-269	Certi-last 159
See also Mineral-surfaced	Roof span 11	standing 247, 260, 262	clip-down 127-128
		265-266, 280-286	damaged. 76, 385-386, 388, 395
roll roofing	Roof structure 32		
built-up 300, 308	Roof supports	welded 269	edge grain 160, 162, 389-390
concealed nail (blind nail)	Roof types	Sectioning a roof	enamel-coated 288
	Roof walkway 314-315, 333	Seismic movement 321	fire-resistant 75, 159
134, 137-139			
double-coverage 140-143	Roofer's hatchet 82, 422	Seismic zones	flatgrain 160, 162, 389-390
estimating costs 157	Roofing cement	Selvage edge 132	hexagonal 79, 127-129, 395
			individual 395
estimating quantities 144-156	Asphalt shingles 81, 88-89	Selvage strip 140	lock-down
exposed nail 134-137	underlayment41, 43	starter strip 140-141	
flashing 134, 142-143	46, 62, 67-69	waste 145	no-tab 93, 107
		Separation sheet 333, 337, 342	pre-cut 166-167
hip and ridge units 136	Roofing equations 430-435		rebutted 185
139-140, 142	Roofing felts	Settlement 99, 100	
installation 133-144	Roofing injuries 334	Shading 87	rejointed 186
live expectancy 131	Roofing tape 382	Shadow coursing 124-127	ridge 382
iive expectancy 131			salvaged 115
modified bitumen asphalt (MBA)	Roofs	Shake	slashgrain 160, 162, 389-390
132-133	level 7	bundles 163, 174, 175, 176	
pattern-edge 132	loading 32-34	spacing	T-lock 64, 79-80, 100
	172 104 106		111, 127, 395, 398-400, 422
re-roofing 400-401	mansard 172, 194-195	waste 176-180	three-tab 74, 78-79, 422
selvage 132, 140	shed	Shakes 159-196	
sheathing under 24	Rosin flux 268	Certi-guard 159	two-tab
shedding diddi			wind-resistant 185
shed-roof 142	Rosin paper 39, 297, 300, 313, 360	Certi-sawn 163	Shiplap boards 26
single-coverage 134	Rosin-sized paper 300, 308-309	covering capacity 174-175	Shoe
split-sheet 132, 140			U1100
phit 51100111111111111111111111111111111111		estimating quantities 176-185	01
ctarter course	Rotten deck	estimating quantities 176-185	Short terne 279
starter course 80	Round gutter 408	exposures 165-166	Short terne 279 Side lap
storage	Round gutter 408 Round valley 242-243		Side lap 274, 293, 301
storage	Round gutter 408 Round valley 242-243	exposures 165-166 fire-retardant 159	Side lap
storage	Round gutter 408 Round valley 242-243 Rounding off 49	exposures 165-166 fire-retardant 159 grading 163	Side lap
storage	Round gutter 408 Round valley 242-243 Rounding off 49 Rubber closure 206	exposures	Side lap
storage	Round gutter 408 Round valley 242-243 Rounding off 49	exposures 165-166 fire-retardant 159 grading 163 hand-split 162-163, 175 installation 164-174	Side lap. 274, 293, 301 Side seam 268 Sidewall shingles 194
storage	Round gutter 408 Round valley 242-243 Rounding off 49 Rubber closure 206 Rubber vent flange 102, 261	exposures 165-166 fire-retardant 159 grading 163 hand-split 162-163, 175 installation 164-174	Side lap. 274, 293, 301 Side seam 268 Sidewall shingles 194 coursing 187
storage	Round gutter 408 Round valley 242-243 Rounding off 49 Rubber closure 206 Rubber vent flange 102, 261 Rubber-vinyl composites 344	exposures 165-166 fire-retardant 159 grading 163 hand-split 162-163, 175 installation 164-174 life expectancy 159	Side lap. 274, 293, 301 Side seam 268 Sidewall shingles 194 coursing 187 double-coursing 188-190
storage 132 waste factors 144-156 Roll roofing, as flashing 305 built-up roofs 305 roofing repair 393-394 tile roofing 214, 220	Round gutter 408 Round valley 242-243 Rounding off 49 Rubber closure 206 Rubber vent flange 102, 261 Rubber-vinyl composites 344 Rubberized asphalt 132, 343, 377	exposures 165-166 fire-retardant 159 grading 163 hand-split 162-163 175 installation 164-174 life expectancy 159 machine-grooved 163 186	Side lap. 274, 293, 301 Side seam 268 Sidewall shingles 194 coursing 187 double-coursing 188-190 exposure 189
storage 132 waste factors 144-156 Roll roofing, as flashing 305 built-up roofs 393-394 tile roofing 214, 220 underlayment 65, 68	Round gutter	exposures 165-166 fire-retardant 159 grading 163 hand-split 162-163, 175 installation 164-174 life expectancy 159 machine-grooved 163, 186 resawn 162-163, 175	Side lap. 274, 293, 301 Side seam 268 Sidewall shingles 194 coursing 187 double-coursing 188-190 exposure 189 flashing 288
storage 132 waste factors 144-156 Roll roofing, as flashing 305 built-up roofs 305 roofing repair 393-394 tile roofing 214, 220	Round gutter 408 Round valley 242-243 Rounding off 49 Rubber closure 206 Rubber vent flange 102, 261 Rubber-vinyl composites 344 Rubberized asphalt 132, 343, 377	exposures 165-166 fire-retardant 159 grading 163 hand-split 162-163 175 installation 164-174 life expectancy 159 machine-grooved 163 186	Side lap. 274, 293, 301 Side seam 268 Sidewall shingles 194 coursing 187 double-coursing 188-190 exposure 189 flashing 288
storage 132 waste factors 144-156 Roll roofing, as flashing 305 roofing repair 393-394 tile roofing 214, 220 underlayment 65, 68 Roll valley metal 65	Round gutter	exposures	Side lap. 274, 293, 301 Side seam 268 Sidewall shingles 194 coursing 187 double-coursing 188-190 exposure 189 flashing 288 installation 186-188
storage 132 waste factors 144-156 Roll roofing, as flashing 305 built-up roofs 393-394 tile roofing 214, 220 underlayment 65, 68 Roll valley metal 65 Roll waterproofing 35	Round gutter	exposures 165-166 fire-retardant 159 grading 163 hand-split 162-163, 175 installation 164-174 life expectancy 159 machine-grooved 163, 186 resawn 162-163, 175 repairing 386 sheathing 24, 29-32	Side lap. 274, 293, 301 Side seam 268 Sidewall shingles bundles 194 coursing 187 double-coursing 188-190 exposure 189 flashing 288 installation 186-188 ribbon coursing 190
storage 132 waste factors 144-156 Roll roofing, as flashing built-up roofs 305 roofing repair 393-394 tile roofing 214, 220 underlayment 65, 68 Roll valley metal 65 Roll waterproofing 35 Roof area 17-19	Round gutter	exposures	Side lap. 274, 293, 301 Side seam 268 Sidewall shingles 194 coursing 187 double-coursing 188-190 exposure 189 flashing 288 installation 186-188 ribbon coursing 190 single-coursing 188, 189-190
storage 132 waste factors 144-156 Roll roofing, as flashing built-up roofs 305 roofing repair 393-394 tile roofing 214, 220 underlayment 65, 68 Roll valley metal 65 Roll waterproofing 35 Roof area 17-19 Roof curb 269	Round gutter	exposures 165-166 fire-retardant 159 grading 163 hand-split 162-163, 175 installation 164-174 life expectancy 159 machine-grooved 163, 186 resawn 162-163, 175 repairing 386 sheathing 24, 29-32	Side lap. 274, 293, 301 Side seam 268 Sidewall shingles bundles 194 coursing 187 double-coursing 188-190 exposure 189 flashing 288 installation 186-188 ribbon coursing 190
storage 132 waste factors 144-156 Roll roofing, as flashing built-up roofs 305 roofing repair 393-394 tile roofing 214, 220 underlayment 65, 68 Roll valley metal 65 Roll waterproofing 35 Roof area 17-19 Roof curb 269	Round gutter	exposures 165-166 fire-retardant 159 grading 163 hand-split 162-163, 175 installation 164-174 life expectancy 159 machine-grooved 163, 186 resawn 162-163, 175 repairing 386 sheathing 24, 29-32 sidewall 185 staggered pattern 185	Side lap. 274, 293, 301 Side seam 268 Sidewall shingles 194 bundles. 187 coursing 188-190 exposure. 189 flashing 288 installation 186-188 ribbon coursing 190 single-coursing 188, 189-190 spacing 188
storage 132 waste factors 144-156 Roll roofing, as flashing built-up roofs 305 roofing repair 393-394 tile roofing 214, 220 underlayment 65, 68 Roll valley metal 65 Roll waterproofing 35 Roof area 17-19 Roof curb 269 Roof deck 23-24, 32	Round gutter	exposures 165-166 fire-retardant 159 grading 163 hand-split 162-163, 175 installation 164-174 life expectancy 159 machine-grooved 163, 186 resawn 162-163, 175 repairing 386 sheathing 24, 29-32 sidewall 185 staggered pattern 185 starter-finish 166	Side lap. 274, 293, 301 Side seam 268 Sidewall shingles 194 bundles. 187 coursing 188-190 exposure 189 flashing 288 installation 186-188 ribbon coursing 190 single-coursing 188, 189-190 spacing 188 staggered coursing 189-190
storage 132 waste factors 144-156 Roll roofing, as flashing 305 built-up roofs 393-394 tile roofing 214, 220 underlayment 65, 68 Roll valley metal 65 Roll waterproofing 35 Roof area 17-19 Roof curb 269 Roof deck 23-24, 32 Roof drainage areas 408	Round gutter 408 Round valley 242-243 Rounding off 49 Rubber closure 206 Rubber vent flange 102, 261 Rubber-vinyl composites 344 Rubberized asphalt 132, 343, 377 Rubberized composites 344 Rubberized membrane 376 Run 21 roof 11-12	exposures 165-166 fire-retardant 159 grading 163 hand-split 162-163, 175 installation 164-174 life expectancy 159 machine-grooved 163, 186 resawn 162-163, 175 repairing 386 sheathing 24, 29-32 sidewall 185 stargered pattern 185 starter-finish 166 straight-split 162, 174-175	Side lap. 274, 293, 301 Side seam 268 Sidewall shingles 194 bundles 187 coursing 188-190 exposure 189 flashing 288 installation 186-188 ribbon coursing 190 single-coursing 188, 189-190 spacing 188 staggered coursing 189-190 Siding
storage 132 waste factors 144-156 Roll roofing, as flashing built-up roofs 305 roofing repair 393-394 tile roofing 214, 220 underlayment 65, 68 Roll valley metal 65 Roll waterproofing 35 Roof area 17-19 Roof curb 269 Roof deck 23-24, 32	Round gutter	exposures 165-166 fire-retardant 159 grading 163 hand-split 162-163, 175 installation 164-174 life expectancy 159 machine-grooved 163, 186 resawn 162-163, 175 repairing 386 sheathing 24, 29-32 sidewall 185 staggered pattern 185 starter-finish 166 straight-split 162, 174-175 tapersplit 162-163, 175	Side lap. 274, 293, 301 Side seam 268 Sidewall shingles 194 bundles. 187 coursing 188-190 exposure 189 flashing 288 installation 186-188 ribbon coursing 190 single-coursing 188, 189-190 spacing 188 staggered coursing 189-190
storage 132 waste factors 144-156 Roll roofing, as flashing 305 built-up roofs 305 roofing repair 393-394 tile roofing 214, 220 underlayment 65, 68 Roll valley metal 65 Roll waterproofing 35 Roof area 17-19 Roof curb 269 Roof deck 23-24, 32 Roof drainage areas 408 Roof drains 408	Round gutter 408 Round valley 242-243 Rounding off 49 Rubber closure 206 Rubber vent flange 102, 261 Rubber-vinyl composites 344 Rubberized asphalt 132, 343, 377 Rubberized composites 344 Rubberized membrane 376 Run 21 roof 11-12	exposures 165-166 fire-retardant 159 grading 163 hand-split 162-163, 175 installation 164-174 life expectancy 159 machine-grooved 163, 186 resawn 162-163, 175 repairing 386 sheathing 24, 29-32 sidewall 185 stargered pattern 185 starter-finish 166 straight-split 162, 174-175	Side lap. 274, 293, 301 Side seam 268 Sidewall shingles 194 bundles 187 coursing 187 double-coursing 188-190 exposure 189 flashing 288 installation 186-188 ribbon coursing 190 single-coursing 188 staggered coursing 188 Siding 188 flashing with 100
storage 132 waste factors 144-156 Roll roofing, as flashing 305 built-up roofs 393-394 tile roofing 214, 220 underlayment 65, 68 Roll valley metal 65 Roll waterproofing 35 Roof area 17-19 Roof curb 269 Roof deck 23-24, 32 Roof drainage areas 408 Roof drains built-up roofs 292, 315, 319-320	Round gutter 408 Round valley 242-243 Rounding off 49 Rubber closure 206 Rubber vent flange 102, 261 Rubber-vinyl composites 344 Rubberized asphalt 132, 343, 377 Rubberized composites 344 Rubberized membrane 376 Run 21 roof 11-12	exposures 165-166 fire-retardant 159 grading 163 hand-split 162-163, 175 installation 164-174 life expectancy 159 machine-grooved 163, 186 resawn 162-163, 175 repairing 386 sheathing 24, 29-32 sidewall 185 staggered pattern 185 starter-finish 166 straight-split 162, 174-175 tapersplit 162-163, 175 underlayment 35	Side lap. 274, 293, 301 Side seam 268 Sidewall shingles 194 coursing 187 double-coursing 188-190 exposure 189 flashing 288 installation 186-188 ribbon coursing 190 single-coursing 188, 189-190 spacing 188 staggered coursing 189-190 Siding 180-190 flashing with 100 metal 269, 273, 278
storage 132 waste factors 144-156 Roll roofing, as flashing 305 built-up roofs 393-394 tile roofing 214, 220 underlayment 65, 68 Roll valley metal 65 Roll waterproofing 35 Roof area 17-19 Roof curb 269 Roof deck 23-24, 32 Roof drainage areas 408 Roof drains built-up roofs 292, 315, 319-320 elastomeric roofing 345	Round gutter 408 Round valley 242-243 Rounding off 49 Rubber closure 206 Rubber vent flange 102, 261 Rubber-vinyl composites 344 Rubberized asphalt 132, 343, 377 Rubberized composites 344 Rubberized membrane 376 Run 21 roof 11-12 S Saddle flashing 70, 96, 168-169	exposures 165-166 fire-retardant 159 grading 163 hand-split 162-163, 175 installation 164-174 life expectancy 159 machine-grooved 163, 186 resawn 162-163, 175 repairing 386 sheathing 24, 29-32 sidewall 185 staggered pattern 185 starter-finish 166 straight-split 162, 174-175 tapersplit 162-163, 175 underlayment 35 valley flashing 65, 70	Side lap. 274, 293, 301 Side seam 268 Sidewall shingles 194 bundles. 187 coursing 188-190 exposure 189 flashing 288 installation 186-188 ribbon coursing 190 single-coursing 188, 189-190 spacing 188 staggered coursing 189-190 Siding 183-190 flashing with 100 metal 269, 273, 278 shingle 187-189, 194, 288
storage 132 waste factors 144-156 Roll roofing, as flashing 305 built-up roofs 305 roofing repair 393-394 tile roofing 214, 220 underlayment 65, 68 Roll valley metal 65 Roll waterproofing 35 Roof area 17-19 Roof curb 269 Roof deck 23-24, 32 Roof drainage areas 408 Roof drains built-up roofs 292, 315, 319-320 elastomeric roofing 345 Roof edge flashing 142, 315	Round gutter 408 Round valley 242-243 Rounding off 49 Rubber closure 206 Rubber vent flange 102, 261 Rubber-vinyl composites 344 Rubberized asphalt 132, 343, 377 Rubberized composites 344 Ruberized membrane 376 Run rafter 21 roof 11-12 S Saddle flashing 70, 96, 168-169 Saddle hip 240-241, 252	exposures 165-166 fire-retardant 159 grading 163 hand-split 162-163, 175 installation 164-174 life expectancy 159 machine-grooved 163, 186 resawn 162-163, 175 repairing 386 sheathing 24, 29-32 sidewall 185 staggered pattern 185 starter-finish 166 straight-split 162, 174-175 tapersplit 162-163, 175 underlayment 35 valley flashing 65, 70 Shale 307	Side lap. 274, 293, 301 Side seam 268 Sidewall shingles 194 coursing 187 double-coursing 188-190 exposure 189 flashing 288 installation 186-188 ribbon coursing 190 single-coursing 188, 189-190 spacing 188 staggered coursing 189-190 Siding 180-190 flashing with 100 metal 269, 273, 278 shingle 187-189, 194, 288 Silicone caulk 365
storage 132 waste factors 144-156 Roll roofing, as flashing 305 built-up roofs 393-394 tile roofing 214, 220 underlayment 65, 68 Roll valley metal 65 Roll waterproofing 35 Roof area 17-19 Roof curb 269 Roof deck 23-24, 32 Roof drainage areas 408 Roof drains built-up roofs 292, 315, 319-320 elastomeric roofing 345	Round gutter 408 Round valley 242-243 Rounding off 49 Rubber closure 206 Rubber vent flange 102, 261 Rubber-vinyl composites 344 Rubberized asphalt 132, 343, 377 Rubberized composites 344 Rubberized membrane 376 Run 21 roof 11-12 S Saddle flashing 70, 96, 168-169 Saddle hip 240-241, 252 strip 240	exposures 165-166 fire-retardant 159 grading 163 hand-split 162-163, 175 installation 164-174 life expectancy 159 machine-grooved 163, 186 resawn 162-163, 175 repairing 386 sheathing 24, 29-32 sidewall 185 staggered pattern 185 starter-finish 166 straight-split 162, 174-175 tapersplit 162-163, 175 underlayment 35 valley flashing 65, 70	Side lap. 274, 293, 301 Side seam 268 Sidewall shingles 194 coursing 187 double-coursing 188-190 exposure 189 flashing 288 installation 186-188 ribbon coursing 190 single-coursing 188, 189-190 spacing 188 staggered coursing 189-190 Siding 163-189 flashing with 100 metal 269, 273, 278 shingle 187-189, 194, 288 Silicone caulk 365 Silicone rubber 335
storage	Round gutter 408 Round valley 242-243 Rounding off 49 Rubber closure 206 Rubber vent flange 102, 261 Rubber-vinyl composites 344 Rubberized asphalt 132, 343, 377 Rubberized composites 344 Rubberized membrane 376 Run 21 roof 11-12 S Saddle flashing 70, 96, 168-169 Saddle hip 240-241, 252 strip 240	exposures 165-166 fire-retardant 159 grading 163 hand-split 162-163, 175 installation 164-174 life expectancy 159 machine-grooved 163, 186 resawn 162-163, 175 repairing 386 sheathing 24, 29-32 sidewall 185 staggered pattern 185 starter-finish 166 straight-split 162, 174-175 tapersplit 162-163, 175 underlayment 35 valley flashing 65, 70 Shale 307 Sheathing 23-32	Side lap. 274, 293, 301 Side seam 268 Sidewall shingles 194 coursing 187 double-coursing 188-190 exposure 189 flashing 288 installation 186-188 ribbon coursing 190 single-coursing 188, 189-190 spacing 188 staggered coursing 189-190 Siding 163-189 flashing with 100 metal 269, 273, 278 shingle 187-189, 194, 288 Silicone caulk 365 Silicone rubber 335
storage	Round gutter 408 Round valley 242-243 Rounding off 49 Rubber closure 206 Rubber vent flange 102, 261 Rubber-vinyl composites 344 Rubberized asphalt 132, 343, 377 Rubberized composites 344 Rubberized membrane 376 Run 21 roof 11-12 S Saddle flashing 70, 96, 168-169 Saddle hip 240-241, 252 strip 240 Saddle ridge 238, 240-241	exposures 165-166 fire-retardant 159 grading 163 hand-split 162-163, 175 installation 164-174 life expectancy 159 machine-grooved 163, 186 resawn 162-163, 175 repairing 386 sheathing 24, 29-32 sidewall 185 stargered pattern 185 starter-finish 166 straight-split 162, 174-175 tapersplit 162-163, 175 underlayment 35 valley flashing 65, 70 Shale 307 Sheathing 23-32 deflection 292-293	Side lap. 274, 293, 301 Side seam 268 Sidewall shingles 194 bundles. 187 coursing 188-190 exposure 189 flashing 288 installation 186-188 ribbon coursing 190 single-coursing 188, 189-190 spacing 188 staggered coursing 189-190 Siding flashing with 100 metal 269, 273, 278 shingle 187-189, 194, 288 Silicone caulk 365 Silicone rubber 335 Silicone sealant 226, 366, 379, 382
storage 132 waste factors 144-156 Roll roofing, as flashing 305 built-up roofs 305 roofing repair 393-394 tile roofing 214, 220 underlayment 65, 68 Roll valley metal 65 Roll waterproofing 35 Roof area 17-19 Roof curb 269 Roof deck 23-24, 32 Roof drainage areas 408 Roof drains built-up roofs 292, 315, 319-320 elastomeric roofing 345 Roof edge flashing 142, 315 317, 340 Roof edging 40 Roof frame 23	Round gutter 408 Round valley 242-243 Rounding off 49 Rubber closure 206 Rubber vent flange 102, 261 Rubber-vinyl composites 344 Rubberized asphalt 132, 343, 377 Rubberized composites 344 Rubberized membrane 376 Run rafter 21 roof 11-12 S Saddle flashing 70, 96, 168-169 Saddle hip 240-241, 252 strip 240 Saddle ridge 238, 240-241 strip 240 Saddle ridge 238, 240-241 strip 240	exposures 165-166 fire-retardant 159 grading 163 hand-split 162-163, 175 installation 164-174 life expectancy 159 machine-grooved 163, 186 resawn 162-163, 175 repairing 386 sheathing 24, 29-32 sidewall 185 stargered pattern 185 starter-finish 166 straight-split 162, 174-175 tapersplit 162-163, 175 underlayment 35 valley flashing 65, 70 Shale 307 Sheathing 23-32 deflection 292-293 eaves 30-31, 164-165	Side lap. 274, 293, 301 Side seam 268 Sidewall shingles 194 coursing 187 double-coursing 188-190 exposure 189 flashing 288 installation 186-188 ribbon coursing 190 single-coursing 188, 189-190 spacing 188 staggered coursing 189-190 Siding 100 metal 269, 273, 278 shingle 187-189, 194, 288 Silicone caulk 365 Silicone rubber 335 Silicone sealant 226, 366, 379, 382 Single-coverage roll roofing
storage	Round gutter 408 Round valley 242-243 Rounding off 49 Rubber closure 206 Rubber vent flange 102, 261 Rubber-vinyl composites 344 Rubberized asphalt 132, 343, 377 Rubberized composites 344 Rubberized membrane 376 Run 21 roof 11-12 S Saddle flashing 70, 96, 168-169 Saddle hip 240-241, 252 strip 240 Saddle ridge 238, 240-241	exposures 165-166 fire-retardant 159 grading 163 hand-split 162-163, 175 installation 164-174 life expectancy 159 machine-grooved 163, 186 resawn 162-163, 175 repairing 386 sheathing 24, 29-32 sidewall 185 stargered pattern 185 starter-finish 166 straight-split 162, 174-175 tapersplit 162-163, 175 underlayment 35 valley flashing 65, 70 Shale 307 Sheathing 23-32 deflection 292-293	Side lap. 274, 293, 301 Side seam 268 Sidewall shingles 194 bundles. 187 coursing 188-190 exposure 189 flashing 288 installation 186-188 ribbon coursing 190 single-coursing 188, 189-190 spacing 188 staggered coursing 189-190 Siding flashing with 100 metal 269, 273, 278 shingle 187-189, 194, 288 Silicone caulk 365 Silicone rubber 335 Silicone sealant 226, 366, 379, 382
storage 132 waste factors 144-156 Roll roofing, as flashing 305 built-up roofs 305 roofing repair 393-394 tile roofing 214, 220 underlayment 65, 68 Roll valley metal 65 Roll waterproofing 35 Roof area 17-19 Roof curb 269 Roof deck 23-24, 32 Roof drainage areas 408 Roof drains built-up roofs 292, 315, 319-320 elastomeric roofing 345 Roof edge flashing 142, 315 317, 340 Roof edging 40 Roof frame 23	Round gutter 408 Round valley 242-243 Rounding off 49 Rubber closure 206 Rubber vent flange 102, 261 Rubber-vinyl composites 344 Rubberized asphalt 132, 343, 377 Rubberized composites 344 Rubberized membrane 376 Run rafter 21 roof 11-12 S Saddle flashing 70, 96, 168-169 Saddle hip 240-241, 252 strip 240 Saddle ridge 238, 240-241 strip 240 Saddle ridge 238, 240-241 strip 240	exposures 165-166 fire-retardant 159 grading 163 hand-split 162-163, 175 installation 164-174 life expectancy 159 machine-grooved 163, 186 resawn 162-163, 175 repairing 386 sheathing 24, 29-32 sidewall 185 stargered pattern 185 starter-finish 166 straight-split 162, 174-175 tapersplit 162-163, 175 underlayment 35 valley flashing 65, 70 Shale 307 Sheathing 23-32 deflection 292-293 eaves 30-31, 164-165	Side lap. 274, 293, 301 Side seam 268 Sidewall shingles 194 coursing 187 double-coursing 188-190 exposure 189 flashing 288 installation 186-188 ribbon coursing 190 single-coursing 188, 189-190 spacing 188 staggered coursing 189-190 Siding 100 metal 269, 273, 278 shingle 187-189, 194, 288 Silicone caulk 365 Silicone rubber 335 Silicone sealant 226, 366, 379, 382 Single-coverage roll roofing

	Buy this title complete he	ere: https://goo.gl/SGpTnl	
Single-coverage underlayment	high-tin 26		life expectancy 40, 197
38-39, 43, 51, 202	rosin-flux 24	5 Strapping 172-173, 297-298	loading
Skylight flashing 315-316	Solid sheathing 24-32, 76, 13	4 Stretch, asphalt shingles 24	mitered
Slab insulation 355		0 Strip copper 287 Strip saddle ridge 238	mortar finishing 210, 217 mortar mix 226
topping	organic		mortar-set 204, 206-207
Slag 306-307, 315	seam		prefabricated apex 212
Slashgrain wood shingles 160	Solvent acrylic caulk 36		rake 208-210, 213, 226
Slate	Sound control batts 34 Sound transmission 34		replacement
colors	Spaced battens 171-17		re-roofing 401
combing 238-239	Spaced sheathing 29-3	1 Stucco 100, 192, 218-219, 372	ridge 202-203, 212, 217, 226
commercial standard 232	57, 164, 17		shapes 197
coursing	over solid sheathing 32, 40 Spacer tube 408-40		surface coated
estimating costs 254	Spacers		trimming 211
estimating quantities 249-254	Spacing, sheathing boards 3	0 Support spacing 28-29	underlayment 35-38, 65
exposure	Span		under-eaves 203-204
fasteners	Span rating		unglazed 198 V-ridge 210-211
grades 232	Splash block 409-41		weights 197-198
graduated 232-234, 237, 242	Splash diverter 64, 66, 41		Tin caps 44, 360
head lap	Splice covers		Tin flashing 65, 245
hips 240-241 nailing 239	Sponge 212, 21 Spot mopping	,	Tin roofing
life expectancy 40, 231	built-up roof 296, 298, 309, 33	1 T	Tinning
mitered-hip 239, 241	elastomeric roofing 33	7	Titanium dioxide 342
random 234, 237	Sprayed insulation 359, 36	0 T-bevel 12-13	Tongue-and-groove
repair	Spud		boards
ridges 233, 238-240	Square	8	plywood 29
sizes 232	factory 5	1 flashing 64	Top lap
standard	Square-edged boards 26, 3		asphalt shingles 111-112
textural	Stacking		tile roofing 197, 200, 208 underlayment 45
tools 249	Staggered butts		Topping slab 375
trade names 232	Staggered joints, decks 26, 2	9 Tape measure 5	Torching 132
trapezoidal 240	Stainless steel composites 34	3 Tapered edge strips 313	Traffic pads 314-315
triangular 240 under-eaves 236, 251	Stainless steel roofing 3 Standing seams, metal roofing		Trap rock
underlayment	265-266, 280-282, 28		Tree sap
unfading 232	Staples 107-108, 167, 40	1 Tar strip 75	Triangular slates 240
unpunched 234	Starter course	Tarred felt	Trowel 206, 207, 217
valleys 242-244 weathering 232	asphalt shingles 88, 100, 11 estimating	1 Tedlar sheets	Two-tab shingles 106
weight	metal roofing 28		
Slate jointing 234, 237	roofing repair 396, 39		U
Slate roofs 35, 36, 38, 65, 286 Slate-surfaced felt 309	underlayment 57-5		U-value
Slater's punch 249	wood shingles & shakes 16		Ultraviolet light
Slating nails	Starter roll 80, 398-39	9 seams 263-266, 268	built-up roof 310, 329
Slip joint connectors 410	Starter strip 20	3 underlayment 39-40	caulking 365-366
Slip sheet 300, 333, 337, 343	allowance		elastomeric roofing 334-335
Slippery surfaces 425-426 Slope 10, 12-13	Statement of compliance		insulation
degrees	Steel	Terne plate 270, 278	waterproofing 376
degrees	deck 17		Umbrella
Sloping fascia	door		Uncoated felts
Slotted corrugated panels 295 Smooth-surfaced roof 317	Steel-core shingles	Three-ply waterproofing . 373-374	Under-eaves slates 236, 251
	built-up roof 293, 300, 311, 31		Under-floor ventilation 364
Snow loading . 256, 264, 292, 359	insulation 36		Under-shimming 390
Snow precautions elastomeric roofing 334	underlayment	8 Tie-in	Undercoursing shingles 185, 188 Underlayment 35-72
flashing 61, 96	asphalt shingles 97, 99-10		buckling 62, 133
interlayment 57	roofing repair 39	3 accessories 226	coursing 43
maintenance 387	wood shingles & shakes 168, 16		double-coverage 38-39, 43
tile roofing 202	Storm clips 206-207 210 21		end laps 45-46
wood shingles & shakes 164, 173 Soffit 195, 256	Storm clips 206-207, 210, 21 Storm door		estimating quantities 49-56
perforated 403-404	Storm sash	- 40-	installation 43-49
ventilation 61, 172, 402	Story pole 186-18		laps 45-47, 51, 62, 68-69
Soft copper 245, 286 Solder 245, 247-248, 408	Straight flange 321, 32 Straight-bond method, tile 20		minimum
Solder 245, 247-248, 408 acid-flux 249	Straight-split shakes . 162, 174, 17		215, 217-220
aluminum 268	Straight-up method, asphalt	glazed 198	overhang
50-50 lead-tin 268	shingle 8	6 installation 200-217	recommended 36-40

saturated felt 36	effectiveness 363	Wage rates 415, 419	Windows
saturated fiberglass 36	elastomeric roofing 337	Walking in 48, 133	casing 186
sealed 46-48, 199-200	floor location 365	Walkways	flashing 186, 279
202, 214, 216-221	foil	Wall flashing 194, 370-371	Wood batten strips 264, 266
single coverage 38-39, 43	insulating doors & windows 357	Wall insulation 336, 353	Wood ceiling 32
51, 202	materials	Warped felts 26	Wood closure strips 263
unsealed system 66, 215	placement 362-363	Warped shingles 395	Wood nailers 297-298, 311, 341
valley 43-45, 68-69	rigid insulation 353-354	Warranty 5, 40, 327, 338	Wood resins 35, 305, 344
waste factors 50, 52-53, 58	tile roofing 218-219, 221	Waste 5	Wood shingles 159-196
weights 36-37	wood shingles & shakes . 173-174	Waste factors 124, 269	bell eaves 171, 172
Uneven roof loads	Vapor retarder paint 364	Water course 199	bundles 161, 177
Unfaced insulation 349	Varying roof slopes 64	Water cut-offs 311	covering capacity 174, 176
Unfading slate 232	Vaulted ceiling 360	Water dam 258, 383	decking, metal 173
C .			
Unglazed tile 198	Vent collar 101	Water diverter 213	Dutch weave 185
Uniform live loads 28	Vent flange 101, 103, 105	Water guards	estimating costs 196
Unpunched slate 234	168, 220	metal roofing 261	estimating quantities 176-185
Unsaturated felt 337			175 177 170 100
	flange, rubber 102, 261	slate roofing 242	exposure 175, 177, 179-180
Unsealed underlayment system	Vent flashing	tile roofing 210, 213-214, 217	fancy-butt 186
66, 215	asphalt shingles 101-105	valley flashing 64, 66	fasteners 167
Upper roof edge flashing 142	boot 344-345	Water jackets 78	fire-retardant 159
Uprights 24-25	elastomeric roofing 344-345	Water lines 78	flashing 167-169, 192-194
Urethane 335, 353, 359, 366	roll roofing 142-143	Water repellents 371	grading 161-162
	slate roofing 248	Water shield 61, 96	grain 160
V	tile roofing 220, 223-224	Water-retaining roofs 306, 315	hip units 169-170
<u> </u>	Vent jack 220, 223	Waterproof wax 378	installation 164-174
V.I. I	Vent louvers 402, 404	Waterproofing 371	insulation, rigid 171-172
V-beam sheets 278	Vent pipe	bentonite	joints 166
V-ridge tile 210-212		bellomie	
Valley	asphalt shingles 104-105	built-up 372-375	life expectancy 159
blocks 242, 244	built-up roof 318	cold-applied 374	low-slope applications . 170-171
	roll roofing 143	composite 377	mansard roof 171, 172
canoe 243-244	roofing repair 382	alastamaria 224 276 277	
clip 215		elastomeric 334, 376-377	nails 167
closed 64-65, 242, 244	slate roofing 248	ероху	panels 194-195
	tile roofing 220	estimating quantities 375-376	patterns 185
closed-cut 65, 67, 89-92	Vent screen 402	installation 373-375	pressure-treated 160
half-lace 65, 67, 89-92			
length factors 429	Vent sleeve 101	integral 372	redwood 160
	Vent space	liquid plastic 377	repair 385
open 64-65, 89, 242	Vent stack 101, 168, 344	phase method 374	ridge units 169-170
radius 244	Vented base sheet 312, 364		
roll roofing 134, 137		roll	roof junctures 192-194
round	Vented membrane 298	shingle method 374	sheathing under 24, 29-30
10diki	Vented metal panels 338	Waterstops 371	sidewall 185-192
underlayment 43-45, 49	Ventilation 29, 63, 202, 295	Weather 424	staggered patterns 185
woven 65, 67, 89-92			
Valley debris 64, 66, 89, 382	attic 402-407	Weather checks 198-199	starter course 177
	underfloor	Weathering slate 232	steep-slope applications 171
Valley flashing 64-72	Ventilator	Weatherstripping 402	underlayment 37, 39
asphalt shingles 80	Vents	Woven corner 187	
estimating 70-72	Vents		valleys 65, 69-70, 166-167
installing, metal 68-70	adjustable 406	Weep holes 207, 211-212	waste factors 177-185
	dryer	Weight	white cedar 185
installing, non-metal 67-68	gable-end 406	built-up roof 27	Wood starter strip 202
metal 64-67, 214, 242	gross area 402		
metal roofing 261		clay tile 27	Workers' compensation insurance.
roll roofing 134	inlet 403-404	roof deck 27	424
	relief 295, 298, 319	roofing felt 27	Workspace limitations 420
tile roofing 200, 213-216	ridge 260, 269, 403	shakes 162	Woven fiberglass flashing 370
underlayment 35, 50, 64-72	screened		Woven vellor
wood shingles & shakes 164		Welding 285	Woven valley 90, 92
Valley jack rafter 13-14	villyt ridge 403	Wellpoints 377	Wye tile 212, 213
Valley laweth feature 22, 420	Vermiculite insulation 351	White cedar shingles 185	
Valley length factors 22, 429	Vinyl acrylic caulk 365		
Valley rafter 13-14		White lead	
plan length 21	Vinyl acrylic roofing 335	Wicking 37	
Valley-ridge juncture 213, 215	Vinyl ridge vent 403	Wind block 213-214	
	Viscosity		
Valley-slope factors 14-15	Volcanic glass 355	Wind damage	XYZ
Vapor barrier (retarder) 362-364		Wind-resistant roofing	71L
aluminum foil 362	Vulcanized rubber roofing 337	asphalt shingles 781, 93	
		built-up roof 307	
batt insulation 349-350	144		m
built-up roof 295, 298-300	W	elastomeric roofing 337, 340	Z-bar flashing 218-219
312-313, 363-364		roofing repair 384	Z-closure 260
crawl space, location 365	Waferboard 29	shingles 75, 88	Zinc flashing 65, 286
disadvantage 362	sheathing 24	underlayment 48	Zinc napthenate 160

Practical References for Builders

Basic Engineering for Builders

This book is for you if you've ever been stumped by an engineering problem on the job, yet wanted to avoid the expense of hiring a qualified engineer. Here you'll find engineering principles explained in non-technical language and practical methods for applying them on the job. With the help of this book you'll be able to understand engineering functions in the plans and how to meet the requirements, how to get permits issued without the help of an engineer, and anticipate requirements for concrete, steel, wood and masonry. See why you sometimes have to hire an engineer and what you can undertake yourself: surveying, concrete, lumber loads and stresses, steel, masonry, plumbing, and HVAC systems. This book is designed to help you, the builder, save money by understanding engineering principles that you can incorporate into the jobs you bid.

400 pages, 8½ x 11, \$39.50

eBook (PDF) also available; \$19.75 at www.craftsman-book.com

Basic Plumbing with Illustrations, Revised

This completely-revised edition brings this comprehensive manual fully up-to-date with all the latest plumbing codes. It is the journeyman's and apprentice's guide to installing plumbing, piping, and fixtures in residential and light commercial buildings: how to select the right materials, lay out the job and do professional-quality plumbing work, use essential tools and materials, make repairs, maintain plumbing systems, install fixtures, and add to existing systems. Includes extensive study questions at the end of each chapter, and a section with all the correct answers.

384 pages, 81/2 x 11, \$44.75

eBook (PDF) also available; \$22.37 at www.craftsman-book.com

Home Building Mistakes & Fixes

This is an encyclopedia of practical fixes for real-world home building and repair problems. There's never an end to "surprises" when you're in the business of building and fixing homes, yet there's little published on how to deal with construction that went wrong — where out-of-square or non-standard or jerry-rigged turns what should be a simple job into a night-mare. This manual describes jaw-dropping building mistakes that actually occurred, from disastrous misunderstandings over property lines, through basement floors leveled with an out-of-level instrument, to a house collapse when a siding crew removed the old siding. You'll learn the pitfalls the painless way, and real-world working solutions for the problems every contractor finds in a home building or repair jobsite. Includes dozens of those "surprises" and the author's step-by-step, clearly illustrated tips, tricks and workarounds for dealing with them.

384 pages, 8½ x 11, \$52.50

eBook (PDF) also available; \$26.25 at www.craftsman-book.com

Estimating Home Building Costs Revised

Accurate estimates are the foundation of a successful construction business. Leave an item out of your original estimate and it can take the profit out of your entire job. This practical guide to estimating home construction costs has been updated with *Excel* estimating forms and worksheets with active cells that ensure accurate and complete estimates for your residential projects. Load the enclosed CD-ROM into your computer and create your own estimate as you follow along with the step-by-step techniques in this book. Clear, simple instructions show how to estimate labor and material costs for each stage of construction, from site clearing to figuring your markup and profit. Every chapter includes a sample cost estimate worksheet that lists all the materials to be estimated. Even shows how to figure your markup and profit to arrive at a price.

336 pages, 8½ x 11, \$38.00

Also available as an eBook (PDF), \$19.00 at www.craftsman-book.com

Craftsman's Construction Installation Encyclopedia

Step-by-step installation instructions for just about any residential construction, remodeling or repair task, arranged alphabetically, from Acoustic tile to Wood flooring. Includes hundreds of illustrations that show how to build, install, or remodel each part of the job, as well as manhour tables for each work item so you can estimate and bid with confidence. Also includes a CD-ROM with all the material in the book, handy look-up features, and the ability to capture and print out for your crew the instructions and diagrams for any job. **792 pages**, **8**½ **x 11**, **\$65.00**

Also available as an eBook (PDF), \$32.50 at www.craftsman-book.com

Handbook of Construction Contracting, Volume 1

Everything you need to know to start and run your construction business; the pros and cons of each type of contracting, the records you'll need to keep, and how to read and understand house plans and specs so you find any problems before the actual work begins. All aspects of construction are covered in detail, including all-weather wood foundations, practical math for the job site, and elementary surveying.

416 pages, 8½ x 11, \$32.75

Handbook of Construction Contracting, Volume 2

Everything you need to know to keep your construction business profitable; different methods of estimating, keeping and controlling costs, estimating excavation, concrete, masonry, rough carpentry, roof covering, insulation, doors and windows, exterior finishes, specialty finishes, scheduling work flow, managing workers, advertising and sales, spec building and land development, and selecting the best legal structure for your business. **320 pages**, 8½ x 11, \$33.75

Construction Forms for Contractors

This practical guide contains 78 practical forms, letters and checklists, guaranteed to help you streamline your office, organize your jobsites, gather and organize records and documents, keep a handle on your subs, reduce estimating errors, administer change orders and lien issues, monitor crew productivity, track your equipment use, and more. Includes accounting forms, change order forms, forms for customers, estimating forms, field work forms, HR forms, lien forms, office forms, bids and proposals, subcontracts, and more. All are also on the CD-ROM included, in Excel spreadsheets, as formatted Rich Text that you can fill out on your computer, and as PDFs. 360 pages, 8½ x 11, \$48.50

Also available as an eBook (PDF), \$24.25 at www.craftsman-book.com

Building Code Compliance for Contractors & Inspectors

Have you ever failed a construction inspection? Have you ever dealt with an inspector who has his own interpretation of the Code and forces you to comply with it? This new book explains what it takes to pass inspections under the 2009 International Residential Code. It includes a Code checklist — with explanations and the Code section number — for every trade, covering some of the most common reasons why inspectors reject residential work. The author uses his 30 years' experience as a building code official to provide you with little-known information on what code officials look for during inspections. 232 pages, 8½ x 11, \$32.50

eBook (PDF) also available; \$16.25 at www.craftsman-book.com

National Home Improvement Estimator

Current labor and material prices for home improvement projects. Provides manhours for each job, recommended crew size, and the labor cost for removal and installation work. Material prices are current, with location adjustment factors and free monthly updates on the Web. Gives step-by-step instructions for the work, with helpful diagrams, and home improvement shortcuts and tips from experts. Includes a free download of an electronic version of the book, and *National Estimator*, a stand-alone *Windows*™ estimat-



ing program. An interactive multimedia tutorial that shows how to use the software to compile home improvement cost estimates is free at www.costbook.com.

568 pages, 8½ x 11, \$88.75. Revised annually

Also available as an eBook (PDF), \$44.38 at www.craftsman-book.com

Construction Contract Writer

Relying on a "one-size-fits-all" boilerplate construction contract to fit your jobs can be dangerous - almost as dangerous as a handshake agreement. Construction Contract Writer lets you draft a contract in minutes that precisely fits your needs and the particular job, and meets both state and federal requirements. You just answer a series of questions - like an interview - to construct a legal contract for each project you take on. Anticipate where disputes could arise and settle them in the contract before they happen. Include the warranty protection you intend, the payment schedule, and create subcontracts from the prime contract by just clicking a box. Includes a feedback button to an attorney on the Craftsman staff to help should you get stumped - *No extra charge*.

\$149.95. Download the Construction Contract Writer at: www.constructioncontractwriter.com

Profits in Buying & Renovating Homes

Step-by-step instructions for selecting, repairing, improving, and selling highly profitable "fixer-uppers." Shows which price ranges offer the highest profit-to-investment ratios, which neighborhoods offer the best return, practical directions for repairs, and tips on dealing with buyers, sellers, and real estate agents. Shows you how to determine your profit before you buy, what "bargains" to avoid, and how to make simple, profitable, inexpensive upgrades. **304 pages**, **8½ x 11, \$24.75**

National Framing & Finish Carpentry Estimator Download

Current labor and material prices for thousands of framing and finish carpentry items. Step-by-step instructions for estimating everything from the sill plate to the ridge board, including hundreds of helpful pictures, tables and illustrations. Includes labor and material prices for installing practically all framing lumber, from girders to roof sheathing. Even includes hard-to-find demolition labor estimates. Lists costs and manhours for finish carpentry such as ceiling sheathing, interior trim, molding, paneling, cabinets, countertops, hardwood flooring, wood stairways, and more. Includes free quarterly price updates throughout the edition year. Available only in electronic format. Have the updated prices you need in minutes and start estimating today with current data! **Revised annually**. **\$49.99, at** www.craftsman-book.com

Building Contractor's Exam Preparation Guide

Passing today's contractor's exams can be a major task. This book shows you how to study, how questions are likely to be worded, and the kinds of choices usually given for answers. Includes sample questions from actual state, county, and city examinations, plus a sample exam to practice on. This book isn't a substitute for the study material that your testing board recommends, but it will help prepare you for the types of questions and their correct answers — that are likely to appear on the actual exam. Knowing how to answer these questions, as well as what to expect from the exam, can greatly increase your chances of passing.

320 pages, 8½ x 11, \$35.00

Contractor's Guide to QuickBooks 2015

QuickBooks 2015 has many new features that simplify a building contractor's bookkeeping work. You'll wonder how you managed without them. To help you make the most of these new features, or to make getting set up with QuickBooks almost painless, this user-friendly manual walks you through QuickBooks' detailed setup procedure and explains step-by-step how to create a first-rate accounting system. You'll learn in days, rather than weeks, how to use QuickBooks to get your contracting business organized, with simple, fast accounting procedures. But setting up QuickBooks from scratch can be time-consuming. On the free download included with purchase of the book you'll find a QuickBooks file preconfigured for a construction company. Open it, enter your company's data, add info on your suppliers, subs and customers, and you're up and running. The setup's done for you. **280 pages**, **8**½ **x 11**, **\$68.50**.

See checklist for other available editions.

Also available as an eBook (PDF), \$34.25 at www.craftsman-book.com eBooks also available for 2008, 2009, and 2010.

CD Estimator

If your computer has *Windows*™ and a CD-ROM drive, CD Estimator puts at your fingertips over 150,000 construction costs for new construction, remodeling, renovation & insurance repair, home improvement, framing & finish carpentry, electrical, concrete & masonry, painting, earthwork & heavy equipment and plumbing & HVAC. Quarterly cost updates are available at no charge on the Internet. You'll also have the *National Estimator* program — a stand-alone estimating program for *Windows*™ that Remodeling magazine called a "computer wiz," and *Job Cost Wizard*, a program that lets you export your estimates to *QuickBooks Pro* for actual job costing. A 60-minute interactive video teaches you how to use this CD-ROM to estimate construction costs. And to top it off, to help you create professional-looking estimates, the disk includes over 40 construction estimating and bidding forms in a format that's perfect for nearly any *Windows*™ word processing or spreadsheet program.

CD Estimator is \$133.50

National Construction Estimator

Current building costs for residential, commercial, and industrial construction. Estimated prices for every common building material. Provides manhours, recommended crew, and gives the labor cost for installation. Includes a free download of an electronic version of the book with *National Estimator*, a stand-alone *Windows™* estimating program. An interactive multimedia video that shows how to use the software to compile construction cost estimates is free at www.costbook.com

672 pages, 8½ x 11, \$87.50. Revised annually

Also available as an eBook (PDF), \$43.75 at www.craftsman-book.com

Markup & Profit: A Contractor's Guide Revisited

In order to succeed in a construction business, you have to be able to price your jobs to cover all labor, material and overhead expenses, and make a decent profit. But calculating markup is only part of the picture. If you're going to beat the odds and stay in business - profitably, you also need to know how to write good contracts, manage your crews, work with subcontractors and collect on your work. This book covers the business basics of running a construction company, whether you're a general or specialty contractor working in remodeling, new construction or commercial work. The principles outlined here apply to all construction-related businesses. You'll find tried and tested formulas to guarantee profits, with step-by-step instructions and easy-to-follow examples to help you learn how to operate your business successfully. Includes a link to free downloads of blank forms and checklists used in this book.

336 pages, 8½ x 11, \$52.50

Also available as an eBook (EPUB, MOBI for Kindle), \$39.95 at www.craftsman-book.com

Rough Framing Carpentry

If you'd like to make good money working outdoors as a framer, this is the book for you. Here you'll find shortcuts to laying out studs; speed cutting blocks, trimmers and plates by eye; quickly building and blocking rake walls; installing ceiling backing, ceiling joists, and truss joists; cutting and assembling hip trusses and California fills; arches and drop ceilings — all with production line procedures that save you time and help you make more money. Over 100 on-the-job photos of how to do it right and what can go wrong. 304 pages, 8½ x 11, \$26.50

Contractor's Survival Manual Revised

The "real skinny" on the down-and-dirty survival skills that no one likes to talk about - unique, unconventional ways to get through a debt crisis: what to do when the bills can't be paid, finding money and buying time, conserving income, transferring debt, setting payment priorities, cash float techniques, dealing with judgments and liens, and laying the foundation for recovery. Here you'll find out how to survive a downturn and the key things you can do to pave the road to success. Have this book as your insurance policy; when hard times come to your business it will be your guide. **336 pages**, 8½ x **11**, \$38.00

Also available as an eBook (PDF), \$19.00 at www.craftsman-book.com

Electrician's Exam Preparation Guide to the 2014 NEC

Need help in passing the apprentice, journeyman, or master electrician's exam? This is a book of questions and answers based on actual electrician's exams over the last few years. Almost a thousand multiple-choice questions — exactly the type you'll find on the exam — cover every area of electrical installation: electrical drawings, services and systems, transformers, capacitors, distribution equipment, branch circuits, feeders, calculations, measuring and testing, and more. It gives you the correct answer, an explanation, and where to find it in the latest *NEC*. Also tells how to apply for the test, how best to study, and what to expect on examination day. Includes a FREE download with all the questions in the book in interactive test-yourself software that makes studying for the exam almost fun! Updated to the 2014 *NEC*. **352 pages, 8**½ **x 11, \$59.50**

See checklist for other available editions.

Also available as an eBook (PDF), \$29.75 at www.craftsman-book.com eBooks also available for 2005, 2008 and 2011

Roof Framing

Shows how to frame any type of roof in common use today, even if you've never framed a roof before. Includes using a pocket calculator to figure any common, hip, valley, or jack rafter length in seconds. Over 400 illustrations cover every measurement and every cut on each type of roof: gable, hip, Dutch, Tudor, gambrel, shed, gazebo, and more.

480 pages, 5½ x 8½, \$26.50

Concrete Construction

Just when you think you know all there is about concrete, many new innovations create faster, more efficient ways to do the work. This comprehensive concrete manual has both the tried-and-tested methods and materials, and more recent innovations. It covers everything you need to know about concrete, along with Styrofoam forming systems, fiber reinforcing adjuncts, and some architectural innovations, like architectural foam elements, that can help you offer more in the jobs you bid on. Every chapter provides detailed, step-by-step instructions for each task, with hundreds of photographs and drawings that show exactly how the work is done. To keep your jobs organized, there are checklists for each stage of the concrete work, from planning, to finishing and protecting your pours. Whether you're doing residential or commercial work, this manual has the instructions, illustrations, charts, estimating data, rules of thumb and examples every contractor can apply on their concrete jobs.

288 pages, 8½ x 11, \$28.75

eBook (PDF) also available; \$14.38 at www.craftsman-book.com

Paper Contracting: The How-To of Construction Management Contracting

Risk, and the headaches that go with it, have always been a major part of any construction project — risk of loss, negative cash flow, construction claims, regulations, excessive changes, disputes, slow pay — sometimes you'll make money, and often you won't. But many contractors today are avoiding almost all of that risk by working under a construction management contract, where they are simply a paid consultant to the owner, running the job, but leaving him the risk. This manual is the how-to of construction management contracting. You'll learn how the process works, how to get started as a CM contractor, what the job entails, how to deal with the issues that come up, when to step back, and how to get the job completed on time and on budget. Includes a link to free downloads of CM contracts legal in each state. 272 pages, 8½ x 11, \$55.50

eBook (PDF) also available; \$27.75 at www.craftsman-book.com

National Repair & Remodeling Estimator

The complete pricing guide for dwelling reconstruction costs. Reliable, specific data you can apply on every repair and remodeling job. Up-to-date material costs and labor figures based on thousands of jobs across the country. Provides recommended crew sizes; average production rates; exact material, equipment, and labor costs; a total unit cost and a total price including overhead and profit. Separate listings for high- and low-volume builders, so prices shown are specific for any size business. Estimating tips specific to repair and remodeling work to make your bids complete, realistic, and profitable. Includes a free download of an electronic version of the book with National Estimator, a stand-alone *Windows*™ estimating program. An interactive multimedia video that shows how to use the software to compile repair and remodeling cost estimates is free at WWW.costbook.com.

512 pages, 8½ x 11, \$88.50. Revised annually

Also available as an eBook (PDF), \$44.25 at www.craftsman-book.com

The Art of Roof Cutting Series DVD Library - Basic

A master framer demonstrates how to build hip, gable, gambrel and shed roofs, valleys, fake valleys and other details. As a skilled craftsman you will appreciate the value of these comprehensive roof framing videos. Used in technical schools and highly recommended by building contractors.

DVD - 2 Hrs. \$79.95

The Art of Roof Cutting Series DVD Library - Advanced

A master framer demonstrates how to build octagons, roofs on variable plate heights, complex hip and gable roofs, hip to valley extensions, irregular angled rafters and more. As a skilled craftsman, you will appreciate the value of these comprehensive roof framing videos. Used in technical schools and highly recommended by building contractors.

DVD - 2.5 Hrs. \$79.95

Estimating Excavation Revised eBook

How to calculate the amount of dirt you'll have to move and the cost of owning and operating the machines you'll do it with. Detailed, step-by-step instructions on how to assign bid prices to each part of the job, including labor and equipment costs. Also, the best ways to set up an organized and logical estimating system, take off from contour maps, estimate quantities in irregular areas, and figure your overhead. This revised edition includes a chapter on earthwork estimating software. As with any tool, you have to pick the right one. Written by an experienced dirt contractor and instructor of computer estimating software, this chapter covers the program types, explains how they work, gives the basics of how to use them, and discusses what will work best for the type of work you handle. This eBook is the download version of the book in text searchable, PDF format. Craftsman eBooks are for use in the freely distributed Adobe Reader and are compatible with Reader 6.0 or above. **550 pages.**

Available only as an eBook (PDF); \$21,75, at www.craftsman-book.com

Renovating & Restyling Older Homes

Any builder can turn a run-down old house into a showcase of perfection — if the customer has unlimited funds to spend. Unfortunately, most customers are on a tight budget. They usually want more improvements than they can afford — and they expect you to deliver. This book shows how to add economical improvements that can increase the property value by two, five or even ten times the cost of the remodel. Sound impossible? Here you'll find the secrets of a builder who has been putting these techniques to work on Victorian and Craftsman-style houses for twenty years. You'll see what to repair, what to replace and what to leave, so you can remodel or restyle older homes for the least amount of money and the greatest increase in value. 416 pages, 8½ x 11, \$33.50

Builder's Guide to Accounting Revised

Step-by-step, easy-to-follow guidelines for setting up and maintaining records for your building business. This practical guide to all accounting methods shows how to meet state and federal accounting requirements, explains the new depreciation rules, and describes how the Tax Reform Act can affect the way you keep records. Full of charts, diagrams, simple directions and examples, to help you keep track of where your money is going. Recommended reading for many state contractor's exams. Each chapter ends with a set of test questions, and a CD-ROM included FREE has all the questions in interactive self-test software. Use the Study Mode to make studying for the exam much easier, and Exam Mode to practice your skills. 360 pages, 8½ x 11, \$35.50

eBook (PDF) also available, \$17.75 at www.craftsman-book.com

Roof Framer's Bible

68 different pitch combinations of "bastard" hip roofs at your fingertips. Don't curse the architect — let this book make you an accomplished master of irregular pitched roof systems. You'll be the envy of your crew, and irregular or "bastard" roofs will be under your command. This rare pocket-sized book comes hardbound with a cloth marker like a true bible.

286 pages, 3¾ x 7½, \$24.00

Contractor's Plain-English Legal Guide

For today's contractors, legal problems are like snakes in the swamp — you might not see them, but you know they're there. This book tells you where the snakes are hiding and directs you to the safe path. With the directions in this easy-to-read handbook you're less likely to need a \$200-an-hour lawyer. Includes simple directions for starting your business, writing contracts that cover just about any eventuality, collecting what's owed you, filing liens, protecting yourself from unethical subcontractors, and more. For about the price of 15 minutes in a lawyer's office, you'll have a guide that will make many of those visits unnecessary. Includes a CD-ROM with blank copies of all the forms and contracts in the book.

272 pages, 8½ x 11, \$49.50

How to Succeed With Your Own Construction Business

Everything you need to start your own construction business: setting up the paperwork, finding the work, advertising, using contracts, dealing with lenders, estimating, scheduling, finding and keeping good employees, keeping the books, and coping with success. If you're considering starting your own construction business, all the knowledge, tips, and blank forms you need are here. 336 pages, 8½ x 11, \$28.50

Also available as an eBook (PDF), \$14.25 at www.craftsman-book.com

National Renovation & Insurance Repair Estimator



Current prices in dollars and cents for hard-to-find items needed on most insurance, repair, remodeling, and renovation jobs. All price items include labor, material, and equipment breakouts, plus special charts that tell you exactly how these costs are calculated. Includes a free download of an electronic version of the book with National Estimator, a standalone $\mathit{Windows}^{\mathsf{TM}}$ estimating program. An interactive multimedia video that shows how to use the

software to compile renovation and repair cost estimates is free at www.costbook.com.

488 pages, 81/2 x 11, \$89.50. Revised annually Also available as an eBook (PDF), \$44.75 at www.craftsman-book.com

The Complicated Roof -- A Cut and Stack Workbook

Increase your roof framing knowledge and understanding as you follow veteran roof cutter Will Holladay through the process of calculating two custom-home roofs. Accompany Will as he methodically builds two "real life" complicated roofs. You'll see firsthand how to determine angles and calculations for the actual cuts, based on the plans in the back of this book. 98 pages, 8½ x 11, \$19.95

Fences & Retaining Walls Revised eBook

Everything you need to know to run a profitable business in fence and retaining wall contracting. Takes you through layout and design, construction techniques for wood, masonry, and chain link fences, gates and entries, including finishing and electrical details. How to build retaining and rock walls. How to get your business off to the right start, keep the books, and estimate accurately. The book even includes a chapter on contractor's math. 417 pages.

Available only as an eBook (PDF, EPUB & MOBI/Kindle); \$23.00 at www.craftsman-book.com

Roofing Quick-Card

New! Find in an instant the roofing details required to construct a codecompliant roof, including slope and pitch, permitted materials and weights, nailing and stapling requirements, lookup tables -- just about all the details you'll need. This 4-page, full-color, laminated card will be your quick guide to the roofing information used in architectural plans and engineering drawings. 4 pages, 8½ x 11, \$7.95

Download all of Craftsman's most popular costbooks for one low price with the Craftsman Site License.

http://www.craftsmansitelicense.com



Craftsman Book Company 6058 Corte del Cedro Carlsbad, CA 92011

ক্ল Call us. 1-800-829-8123

Fax (760) 438-0398

Name	
e-mail address (for order tracki	ng and special offers)
Company	
Address	
City/State/Zip	O This is a residence
Total enclosed	(In California add 7.5% tax)
We nay shinnina w	then your check covers your order in full

In A Hurry? We accept phone orders charged to your

O Visa, O MasterCard, O Discover or O American Express

Card#	
Exp. date	

Tax Deductible: Treasury regulations make these references tax deductible when used in your work. Save the canceled check or charge card statement as your receipt.

Order online http://www.craftsman-book.com Free on the Internet! Download any of Craftsman's estimating databases for a 30-day free trial! www.craftsman-book.com/downloads

10-Day Money Back Guarantee

- O 79.95 Art of Roof Cutting Series DVD Basic
- O 79.95 Art of Roof Cutting Series DVD Advanced
- O 39.50 Basic Engineering for Builders
- O 44.75 Basic Plumbing with Illustrations
- O 35.50 Builder's Guide to Accounting Revised
- O 32.50 Building Code Compliance for Contractors & Inspectors
- O 35.00 Building Contractors Exam Preparation Guide
- O 133.50 CD Estimator
- O 19.95 Complicated Roof
- O 28.75 Concrete Construction
- O 48.50 Construction Forms for Contractors with a CD-ROM
- O 68.50 Contractor's Guide to QuickBooks 2015
- O 57.00 Contractor's Guide to OuickBooks Pro 2010
- O 56.50 Contractor's Guide to OuickBooks Pro 2009
- O 54.75 Contractor's Guide to QuickBooks Pro 2008
- O 49.50 Contractor's Plain-English Legal Guide
- O 38.00 Contractor's Survival Manual Revised
- O 65.00 Craftsman's Construction Installation Encyclopedia
- O 59.50 Electrician's Exam Preparation Guide 2014 NEC
- O 54.50 Electrician's Exam Preparation Guide 2011 NEC
- O 49.50 Electrician's Exam Preparation Guide 2008 NEC
- O 39.50 Electrician's Exam Preparation Guide 2005 NEC

- O 38.00 Estimating Home Building Costs Revised
- O 32.75 Handbook of Construction Contracting Volume 1
- O 33.75 Handbook of Construction Contracting Volume 2
- O 52.50 Home Building Mistakes & Fixes
- O 28.50 How to Succeed w/Your Own Construction Business
- O 52.50 Markup & Profit: A Contractor's Guide Revisited
- O 87.50 Natl Construction Est. w/FREE Natl Estimator Download
- O 88.75 Natl Home Improvement Est. w/FREE Natl Estimator Download
- O 89.50 Natl Renovation & Ins. Repair Est. w/FREE Natl Estimator Download
- O 88.50 Natl Repair & Remodeling Est. w/FREE Natl Estimator Download
- O 55.50 Paper Contracting: The How-To of Constr. Management Contracting
- O 24.75 Profits in Buying & Renovating Homes
- O 33.50 Renovating & Restyling Older Homes
- O 26.50 Roof Framing
- O 24.00 Roof Framers Bible
- O 7.95 Roofing Quick-Card
- O 26.50 Rough Framing Carpentry
- O 38.00 Roofing Construction & Estimating
- O FREE Full Color Catalog

Prices subject to change without notice